

CITIC PACIFIC 中信泰富

Interim Report 中期報告 2004



# 業務概覽 中信泰富側重於發展在中國大陸和香港兩地的基礎建設業務,包括發電、信息業、航空及基礎設施。另外,公司亦

投資於特鋼製造、汽車及消費品的批發及分銷和物業投資及發展。

中信泰富立足香港,對中國市場具有獨到的認識及豐富的經驗。公司業務質素良好,利潤及現金流量穩定,並具增長潛力。集團的財務結構合理,且在公司管治方面有優良的傳統。

## Business at a Glance CITIC Pacific's primary

focus is on providing basic infrastructure – power generation, communications, aviation and civil infrastructure – in Hong Kong and mainland China. The Company also manufactures special steel, distributes motor vehicles and consumer products, and invests in and develops property.

Based in Hong Kong with a deep knowledge of China, CITIC Pacific consists of sound businesses that produce good cash flows, with the potential to grow. Our finance is well-structured and we have a tradition of operating with excellent standards of corporate governance.



#### 基礎建設 Infrastructure

發電 中信泰富在中國大陸興建、擁有並經營 發電廠。現集團擁有權益之電廠總裝機容量為 710萬千瓦,另有372萬千瓦正在興建中。 **Power Generation** CITIC Pacific builds, owns and operates power plants in mainland China. Current total installed capacity in the power stations in which we have an interest is 7,100MW and another 3,720MW is under construction.

信息業 中信泰富亦操作中國最大的遊戲寄存平台之一;與同中華全國體育總會和中國奧委會聯盟透過電子商務平台共同推廣體育活動。中信電訊1616在亞洲長途電話批發市場上佔有領先地位;CPCNet為客戶在大中華地區提供數據服務;中信國安在中國大陸經營有線電視網絡;澳門電訊為澳門的首選電訊供應商。

Communications CITIC Pacific runs one of the largest game hosting platforms in China and with the All-China Sports Federation and the Chinese Olympic Committee promotes sports through e-platforms. CITIC Telecom 1616 is the leading IDD wholesaler in Asia, CPCNet offers data services to customers throughout Greater China, CITIC Guoan operates cable TV networks in mainland China and CTM is Macau's communications provider of choice.

**航空** 通過國泰航空、港龍航空、香港空運貨站及中國國際貨運航空,中信泰富在香港的航空 業舉足輕重。 **Aviation** CITIC Pacific is a key participant in the aviation sector through Cathay Pacific Airways, Hong Kong Dragon Airlines, air cargo provider HACTL and Air China Cargo.

基礎設施 中信泰富擁有或參與管理香港三條過 海隧道,此三條隧道是連接港島及九龍之重要 設施。 **Civil Infrastructure** CITIC Pacific is either an owner or involved in the management of all three of Hong Kong harbour crossings – vital facilities that connect Hong Kong Island to Kowloon.

#### 特鋼製造 Special Steel Manufacturing

江陰鋼廠在中國特鋼生產領域佔領先地位,產 品為軸承鋼及齒輪鋼等。 Jiangyin steel plant is one of China's leading manufacturers of special steels such as bearing and gear steel.

### 銷售及分銷 Marketing and Distribution

大昌行及慎昌為香港及中國其他地方的居民 提供各款汽車、消費品及食品、名牌食品及家 庭用品的銷售及分銷服務。 Dah Chong Hong and Sims Trading serve the people of Hong Kong and other parts of China by distributing an array of motor vehicles, consumer and food commodities, branded food, and household products.

#### 物業 Property

中信泰富單獨或與其他夥伴合作發展、管理及 擁有物業,包括香港的中信大廈、又一城和愉 景灣,以及上海的老西門新苑、中信泰富廣場 及華山公寓。 Alone or with partners, CITIC Pacific develops, manages and owns properties including Hong Kong's CITIC Tower, Festival Walk, Discovery Bay, and Shanghai's New Westgate Garden, CITIC Square and Royal Pavilion.

#### 其他業務 Other Businesses

中信資本市場控股、研發生物製藥及遙距學習均為中信泰富集團旗下正在發展中的業務。

CITIC Capital Markets Holdings, bio-pharmaceutical research and distance learning are all developing businesses of the CITIC Pacific Group.

## 財務概要 Financial Highlights

		2004	2003
以港幣百萬元計算	in HK\$ million		三十日止六個月 s ended 30 June
股東應佔溢利	Profit Attributable to Shareholders	1,363	419
主要業務對公司之溢利貢獻	Major Businesses' Contribution		
發電	Power Generation	208	149
信息業	Communications	111	112
航空	Aviation	549	(382)
基礎設施	Civil Infrastructure	161	443
特種鋼鐵業	Special Steel Manufacturing	207	76
銷售及分銷	Marketing & Distribution	146	129
物業	Property	267	239
所有業務之現金貢獻	Cash Contributed from all Businesses	1,390	1,370
		六月三十日 計算	十二月三十一日 計算
		可 <i>畀</i> As at	可 <i>异</i> As at
以港幣百萬元計算 ————————————————————————————————————	in HK\$ million	30 June	31 December
資金運用	Capital Employed	51,643	49,354
股東資金	Shareholder's Funds	38,783	38,826
負債淨額	Net Debt	9,710	5,017
尚未提用之信貸	Available Loan Facilities	8,974	6,368
以港幣元計算	in HK\$		三十日止六個月 s ended 30 June
每股盈利	Earnings per Share	0.62	0.19
每股股息	Dividends per Share	0.30	0.30
員工數目	Staff	12,611	11,629
辭彙定義請參閱第51頁	Please see page 51 for definitions of terms used		

## 主席業務回顧 Chairman's Business Review

中信泰富二零零四年首六個月之淨溢利為港幣十三億六千三百萬元,較去年同期之港幣四億一千九百萬元增長225%。董事會建議維持派發中期股息每股港幣0.30元。

溢利增長之主要原因是:(1)二零零三年因受 非典型肺炎嚴重影響的航空業大為改觀;(2) 市場對電力、特種鋼有強烈的需求;(3)來自 其他各項業務之溢利貢獻亦有所改善。

以下本人將論述自公佈二零零三年年報 以來,集團各項業務之運營情況,並介紹 公司投資計劃之進展。

#### 發電

由於中國電力需求持續強勁,集團旗下發電廠於二零零四年首六個月之發電總量達252億千瓦時,較二零零三年同期相比上升219%,其中包括今年初成立的北方電力公司,期內之總發電量158億千瓦時,該合資公司並首次為集團貢獻溢利。

中信泰富在利港電廠第一及第二期之持股量於今年年初增至65%。集團擁有71%權益之利港電廠第三期和第四期(4x60萬千瓦)之興建工程正在如期進行,按計劃將於二零零六年至二零零七年相繼投產。鄭州電廠第三期(2x20萬千瓦)之興建工程亦正在按計劃進行,第一台機組亦將於二零零六年竣工發電。裝機容量70萬千瓦之無錫抽水蓄能電站項目現正在審批中,該項目是集團擴展其發電業務之重要組成部份。

煤炭價格之大幅上漲以及煤炭供應和運輸所 面臨的困難,近來廣受關注。煤炭成本通常 約佔發電公司之發電成本的65%,所以企業 能否確保煤炭之充足供應、及嚴格控制購煤 CITIC Pacific recorded a net profit of HK\$1,363 million in the first six months of 2004 compared with HK\$419 million in the same period last year, an increase of 225%. The board recommends maintaining the interim dividend of HK\$0.30.

The main reasons for the increase in profits are that aviation rebounded from the very depressed level that sars produced in 2003; strong market demand for power and special steel products and the improved contributions from other businesses.

In the next few pages, I will describe the operating performance of our businesses and the progress of our investment plan since the 2003 annual report.

#### **Power Generation**

Electricity demand remained high in China so the total amount of power generated by our plants increased 219% to 25.2 billion KWH in the first six months of 2004 compared with the same period in 2003. Of the total electricity generated, North United Power, formed in the beginning of the year, accounted for 15.8 billion KWH. It also contributed to the power profit for the first time.

CITIC Pacific's interest in the Ligang Power Station Phase I and II increased to 65% in the beginning of the year. Construction of 71% owned Ligang Phase III and IV (4x600MW) is progressing on schedule with commercial operation expected in 2006 and 2007 respectively. Zhengzhou Phase III (2x200MW) construction is also proceeding to plan for completion of the first unit in 2006. Application for approval of the pumped storage facility in Wuxi (700MW) has been submitted to the relevant authorities. This project is also an important part of our expansion in power.

The substantial increase in the price of coal has been widely publicized, as has the logistical difficulty of securing coal. Coal costs are approximately 65% of the generation costs for power generating companies, so ensuring sufficient supply and controlling costs has become even more important than before. Our power team has worked hard to secure long-term volume

成本將愈顯重要。集團之電力隊伍不遺餘力,努力爭取落實長期供煤合同,以確保穩定的煤炭供應量。今年首六個月,獲中國政府批准之電價調整可抵銷一部份由於煤價上升給發電商所帶來的不利影響。我們將繼續致力控制成本、提高效率並維持電廠一流的運營狀態。

coal supply contracts to ensure coal availability. The Chinese government authorised tariff adjustments in the first six months of this year will partially compensate the power generators for the sharp increase in coal prices. Our team of power engineers will continue to control costs, improve efficiency and to maintain the plants in first class condition.

#### 特種鋼鐵業

江陰鋼廠在上半年業績突出,原因是市場對 其生產之特種鋼需求強勁,以及第一季度鋼 材價格急增。溢利較去年同期增長超過 172%。預計今年下半年特鋼的生產和銷售將 仍保持穩定。

公司早前公佈之大冶特鋼的收購計劃正在進 行中,有待有關部門之批准。

#### 信息業

中信泰富信息業務之溢利貢獻較二零零三年有所改進,主要原因為中信電訊1616經營情況改善,加之二零零三年底所開拓之互聯網遊戲業務。互聯網遊戲「傳奇3」已在短期內成為中國廣受歡迎之遊戲,現同時在線人數平均高達二十四萬人。其他新遊戲現正在測試中。雅典奧運期間,中信泰富與中華全國體育總會及中國奧委會成立之合營企業,通過互聯網從中國的角度提供了有關奧運的專題報道。

#### 航空

集團所擁有之航空業務均表現強勁,與去年 同期之業績形成強烈的對比。國泰航空及 港龍航空之乘客大幅回升,載客人數更不斷 創出新高。貨運量亦同樣出色。

#### **Special Steel Manufacturing**

Jiangyin Steel Mill had an excellent first half because of strong demand for its special steels and the sharp increase in steel prices in the first quarter. Profits rose more than 172% compared with the same period last year. We believe that the production and sales of special steel products will remain stable in the second half of the year.

The acquisition of Daye Steel announced by the Company earlier in the year is in progress and pending approval from the relevant authorities.

#### Communications

CITIC Pacific's communications businesses improved their contribution compared with 2003 due mainly to improved performance at CITIC Telecom 1616 and our Internet games business, which did not exist in the first half of 2003. The game *Legend of Mir3* has, in a short time, become a very popular game in China with an average of 240,000 people playing simultaneously at any one time. New games are currently being tested. During the Athens Olympic Games, our joint venture with the All-China Sports Federation and the Chinese Olympic Committee offered over the Internet special interest services covering the Games from a Chinese perspective.

#### Aviation

All parts of our aviation business were buoyant in the first half of 2004 in marked contrast to a year earlier. Passengers returned in great numbers and both Cathay Pacific and Dragonair have regularly broken records for the number of passengers carried. The volume of cargo was also excellent.

國泰航空錄得港幣十七億七千一百萬元之溢 利,港龍航空則為港幣一億七千五百萬元。 兩家公司在二零零三年同期均出現虧損。國泰 航空開通了香港至紐約之每天直飛航班,並與 俄羅斯航空在香港至莫斯科之航線建立了共享 代號。港龍航空則開通了往來東京之航線。

值得耽心的是,由於油價的大幅上漲使國泰 航空及港龍航空之燃料成本上升,因此, 兩家航空公司均加收了機票及貨運燃料附加 費。同時,在不影響安全和服務水準的情況 下,繼續尋求進一步控制成本。

集團與**中國國際航空貨運**之合資企業,已於 今年一月開始運作並錄得盈利,期內貨運量 達三十萬二千噸。

香港空運貨站處貨量達一百零六萬九千九百 六十八噸,較二零零三年同期增加16.4%。 主要因素是出口量增加,特別是對歐洲之出 口量有所增長。

#### 銷售及分銷

銷售及分銷業務之溢利貢獻增長13%,主要原因是一般貿易方面表現理想,而香港汽車業務亦由去年低位反彈。

汽車:大昌行在香港之貨車銷量上升23%, 轎車則增長了9%。在中國大陸,貨車銷售 未能重覆二零零三年所創的歷史紀錄,但轎 車銷售則有所上升,其主要來源於不段增長的 國產車。二零零五年一月進口配額將被 取消,預計進口車之銷量在此之前將持續偏 低。近半年來,收緊信貸對進口車及國產車銷 售所造成之負面影響日漸明顯。但從長遠來 看,我們對中國大陸汽車市場之發展前景保持 信心,政府於今年六月所推出的新政策,為 汽車行業未來的發展奠定了良好的基礎。 Cathay Pacific achieved a profit of HK\$1,771 million and Dragonair HK\$175 million compared with losses in 2003. Cathay Pacific launched a daily non-stop flight to New York and began a code-share service to Moscow with Aeroflot, and Dragonair to Tokyo.

It is of concern that the significant higher oil price has raised fuel costs for both Cathay Pacific and Dragonair. But both airlines have levied fuel surcharges on both passenger tickets and freight rates and continue to find ways to control costs without adversely affecting safety or service.

Our **Air China Cargo** joint venture began its operation in January and has been profitable with 302,000 tonnes of cargo carried in the first six months.

**HACTL** achieved a 16.4% growth in tonnage handled compared with the same period of 2003 to reach 1,069,968 tonnes boosted by strong exports in particular to Europe.

#### Marketing and Distribution

The profit contribution from Marketing and Distribution increased by 13% largely due to solid performance on the trading side and a rebound of the motor business in Hong Kong from its low last year.

Motor: In Hong Kong, DCH's sales of commercial vehicles increased 23% while passenger car sales rose 9%. In mainland China, the sales of commercial vehicles could not repeat the particularly good performance in 2003 while sales of passenger vehicles increased slightly due to the continuous growth in domestically manufactured vehicles. The volume of imported vehicles is likely to be still lower in the next six months, as many purchasers may await the abolition of the import quota system in January 2005. As the half-year progressed, the tightening of the availability of credit had an increasingly negative effect on both imported and domestic manufactured vehicle sales. In the long-term, we remain confident in the growth potential of the Mainland motor market as evidenced by the new vehicle industry policy released by the Chinese government in June which set a solid foundation for the future development of this industry.

貿易:經濟環境的改善,加上管理層不斷 開拓貨品採購渠道、增加貨品類別,使香港 之一般貿易業務較去年同期有了顯著改善。 內地訪港旅客人數不斷上升更為集團合營企 業姿生堂帶來令人鼓舞之業績。大昌行中國 業務保持強勁;慎昌之物流運作及新業務的 發展(特別是在國內)使其溢利有大幅改善。 Trading: Thanks to an improved economic environment and the management's effort at continuously expanding product sourcing and diversity, the trading business in Hong Kong improved significantly compared with the same period a year ago. The increasing number of Mainland tourists to Hong Kong has brought encouraging results to our Shiseido joint venture in particular. Performance of DCH China remains strong. Sims' profit improved significantly due to the good performance in its logistics operation and the new businesses it generated especially in the mainland.

#### 物業

愉景灣「海澄湖畔」二期重新推出發售,市場反應良好,僅七月就售出128個單位,顯示香港物業市場已有復甦。至今為止,「海澄湖畔」二期已累計售出所有單位總數之96%。第十三期已在五月開始動工興建,將共建大約五百六十個單位。又一城繼續享有全港最受歡迎的購物商場之一的美譽,出租率維持100%,租金收入亦持續上升。

在中國大陸,集團發展之上海老西門新苑住 宅項目於八月十八日開始預售其265個單位, 市場反應熱烈。

中信泰富對中國大陸物業發展之長遠前景 充滿信心,並將繼續在理想價位增加土地 儲備。

#### 集團財務

中信泰富保持雄厚的財務實力。公司於三月 簽訂了一項港幣五十二億元之長期銀團貸 款。截至六月三十日止,中信泰富之現金、 存款及尚未提用之獲承諾信貸合共港幣一百 零七億元,集團擁有足夠的資源來迎合未來 業務開發之需求。

#### **Property**

Activity in the Hong Kong property market has picked up as evidenced by the good response to the re-launch sale of Discovery Bay's Siena Two where 128 units were sold in the month of July alone and as of today, 96% of the units available have been sold. Construction work for Phase 13, comprising approximately 560 apartments, commenced in May. Festival Walk continues to be one of the most attractive shopping centres in Hong Kong with full occupancy and rising revenue.

In mainland China, the New Westgate Garden residential project in Shanghai began the pre-sale of 265 flats on August 18. Market response was overwhelming.

We remain confident in the long-term prospects of the property markets in mainland China and continue to seek land at attractive prices.

#### **Finance**

CITIC Pacific's financial position remains very strong. In March, a HK\$5.2 billion long-term syndicated loan facility was signed. At the end of June CITIC Pacific had HK\$10.7 billion in cash, deposits and available committed facilities. The Group has ample financial resources to support our future expansion plans.

### 展望未來

中信泰富將繼續保持其多元化之業務架構, 並繼續專注於開拓中國市場。公司正穩步實 現其業務擴展計劃。中國的宏觀經濟調控將 對國內某些企業或發展項目帶來抑止作用, 而我公司在國內的主要項目如電力、特種 鋼材及信息業等均具有長期發展的潛力。尤 其在當前銀行信貸緊縮的情況下,中信泰富 現金流穩定,財力雄厚,將有利於集團把握 時機,投資及發展項目。我們認為,中信泰 富未來的成長將緊密依靠在中國的投資與發 展,集團對此充滿信心。

在此,本人謹代表所有董事向中信泰富全體 員工對集團的不懈支持、全情投入及努力 表示衷心感謝。沒有他們就沒有集團今天的 成就。

### 榮智健

主席

香港,二零零四年八月二十六日

### Looking to the Future

CITIC Pacific remains committed to our diversified business structure and the China markets. Step-by-step progress is being made in implementing our expansion plans. Although the macro economic measures taken by the Chinese government will put certain constraints on some companies and projects, CITIC Pacific's major projects in power, special steel and communications all have long-term growth potential. Stable cashflow and a solid financial position will allow us to take advantage of good investment opportunities, especially when credit is tight in the present market. We believe that the growth and future of CITIC Pacific very much depends on the prosperity and growth in mainland China, and in that we have full confidence.

On behalf of all the directors, I would like to express my gratitude to all the staff at CITIC Pacific for their unwavering support, commitment and hard work, without which our progress would not be possible.

### Larry Yung Chi Kin

Chairman

Hong Kong, 26 August 2004

## 財政回顧 Financial Review

### 綜 合 財 政 業 績 截至二零零四年六月三十日止六個月

#### 緒言

中信泰富之二零零四年中期報告,包括主席 致股東報告、中期賬目及按會計準則、法例 及香港聯合交易所規定之其他資料。編製本 財政回顧,旨在透過討論各項業務之溢利貢 獻及本公司之整體財政狀況,協助讀者瞭解 所提供之法定資料。

本中期報告第30頁至第34頁載有綜合損益 賬、資產負債表、現金流量表及權益變動 表。緊隨該等財務報表之後為進一步闡釋 報表所載若干數據之附註,載於中期報告第 35頁至第41頁。

載於第42頁為中信泰富核數師羅兵咸永道會 計師事務所向股東發出之報告,列載其對中 信泰富中期報告之獨立分析。

#### 會計基準

中信泰富乃根據香港會計師公會頒佈而普遍 被採用之香港會計準則編製財務報表。香港 會計準則大致上依循國際會計準則。

## Of the Consolidated Financial Results for the six months ended 30 June 2004

#### Introduction

CITIC Pacific's 2004 Interim Report includes a letter from the Chairman to shareholders, the interim accounts and other information required by accounting standards, legislation, and the Hong Kong Stock Exchange. This Financial Review is designed to assist the reader in understanding the statutory information by discussing the contribution of each business segment, and the financial position of the company as a whole.

Pages 30 to 34 of the Interim Report contain the Consolidated Profit and Loss Account, Balance Sheet, Cash Flow Statement and Statement of Changes in Equity. Following these financial statements, on pages 35 to 41 of the Interim Report, are Notes that further explain certain figures presented in the statements.

On page 42 is the report of CITIC Pacific's auditor – PricewaterhouseCoopers – of their independent review of CITIC Pacific's Interim Report.

### **Basis of Accounting**

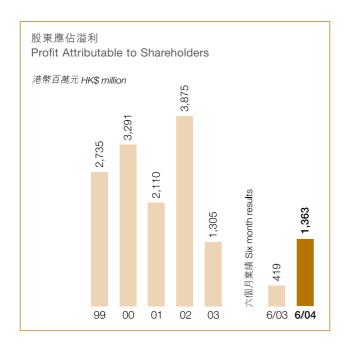
CITIC Pacific prepares its financial statements in accordance with generally accepted accounting standards published by the Hong Kong Society of Accountants. Hong Kong accounting standards broadly follow International Accounting Standards.

### 股東應佔溢利

截至二零零四年六月三十日止六個月之股東 應佔溢利為港幣十三億六千三百萬元,較 二零零三年之港幣四億一千九百萬元上升 225%。溢利上升之原因詳見下文。

### **Profit Attributable to Shareholders**

The net profit attributable to shareholders for the six months ended 30 June 2004 was HK\$1,363 million, an increase of 225% compared with HK\$419 million achieved in 2003. The reasons for the increase in profit are described below.



### 業務分類溢利貢獻

各主要營業單位在二零零四年首六個月之溢 利貢獻,與二零零三年同期比較如下:

### **Business Segments Contribution**

The contribution made by major business units in the first six months of 2004, compared with the same period of 2003, were :

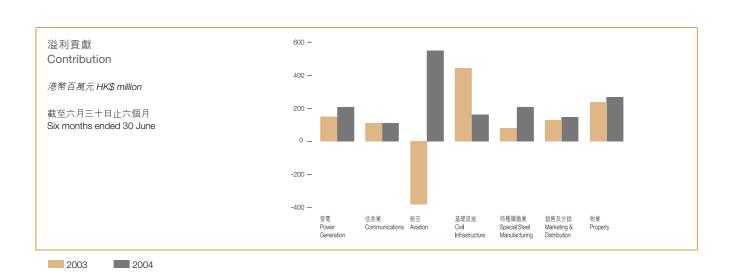
溢利貢獻	Contribution			
港幣百萬元	HK\$ million	1 – 6/2004	1 – 6/2003	2004 – 2003
發電	Power Generation	208	149	59
信息業	Communications	111	112	(1)
航空	Aviation	549	(382)	931
基礎設施	Civil Infrastructure	161	443	(282)
特種鋼鐵業	Special Steel Manufacturing	207	76	131
銷售及分銷	Marketing & Distribution	146	129	17
物業	Property	267	239	28

與二零零三年六月三十日首六個月之溢利貢 獻比較:

- 發電:由於電力需求增加,以及北方聯合 電力首次為集團帶來溢利,令溢利貢獻 增長。
- 信息業:中信電訊1616的溢利貢獻上升, 由於邊際利潤有所改善。澳門電訊的業績 較2003年疲弱,而中信國安則較穩定,其 他業務亦投資了新的產品及服務。
- 航空:2004年度上半年的客運市場甚為活躍,與去年「非典」期間客運量大幅下跌形成強烈對比。
- 基礎設施:香港的隧道溢利貢獻增長 17%,但由於2003年度上半年出售了上海 的橋隧及公路項目,令整體盈利下降。
- 特種鋼鐵業:2004年的鋼鐵需求量可觀的 增加,令邊際利潤錄得龐大增長。
- 銷售及分銷:大昌行的非汽車貿易及慎昌 於香港和國內市場的業績均有所改善。 汽車業務在所有市場仍保持高度競爭力, 大昌行於香港的汽車銷售量增長了14%。 國內的銷情則平穩。香港的商業汽車和觸 媒催化器銷售及汽車租賃方面的盈利均見 改善,但國內方面由於產品組合的轉變, 令盈利有所下調。
- 物業:香港及上海的物業租金收入均有所增長。

Compared with the contribution for the six months ended 30 June 2003:

- Power Generation: the increased demand for electricity and a first contribution from North United Power resulted in higher contribution.
- Communications: CITIC Telecom 1616's contribution increased due to improved margins. Operating results at CTM was weaker than in 2003, while CITIC Guoan was relative stable and other business invested in new products and services.
- Aviation: the market for passenger travel was buoyant in the first half of 2004 in a contrast to the previous year when SARS caused a dramatic reduction in passenger traffic.
- Civil Infrastructure: the tunnels in Hong Kong increased their contribution 17% and the overall decrease was due to the sale of bridges, tunnels and a road in Shanghai in the first half of 2003.
- Special Steel Manufacturing: significantly higher margins were achieved in 2004 due to a considerable increase in the demand for steel.
- Marketing & Distribution: the non-motor trading business of DCH and SIMS had much improved results in both the Hong Kong and mainland markets. The motor business remained highly competitive in all markets, DCH sold 14% more vehicles in Hong Kong, while sales in the mainland were flat. Profits improved in Hong Kong particularly due to commercial vehicle and catalytic converter sales and motor leasing but were lower in the mainland due to a change in product mix.
- Property: income from rental properties rose in both Hong Kong and Shanghai.



本中期報告第36頁及第37頁載有按業務分類 之營業額,以及來自綜合業務、共同控制實 體及聯營公司之未扣除財務支出淨額及稅前 溢利資料。

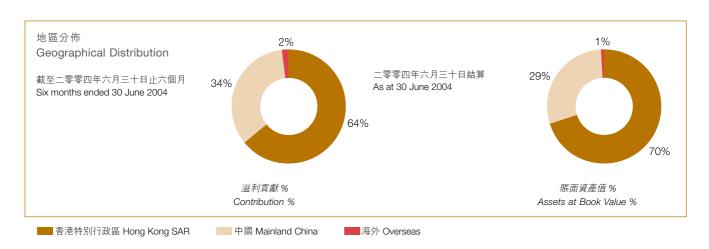
Pages 36 and 37 of the Interim Report contains business segment information for turnover and profit before net finance charges and taxation for consolidated activities, jointly controlled entities and associated companies.

### 地區分佈

來自香港、中國以及海外之溢利貢獻及 資產,乃根據每項業務之基地所在位置劃 分。來自中國之溢利貢獻減少,原因為集團 在二零零三年中出售位於上海之橋樑及隧道 項目。

### **Geographical Distribution**

The division of contribution and assets between Hong Kong, mainland China and overseas is shown below based on the location of the base of each business's operations. There was a decline for the amount contributed by the mainland China components following the disposal of the bridges and tunnels in Shanghai in mid-2003.



### 利息支出

本集團之利息支出由港幣二億一千五百萬元 下降至港幣一億六千三百萬元,是由於借貸 成本減少。

#### 攤銷

會計準則規定須作出若干與集團業務之現金 流量無關之重大調整。商譽(就收購業務所付 款項超出其實質及可辨認資產之價值)必須於 其不超過二十年之可使用年期內在損益賬攤 銷。於二零零四年,港幣一億一千萬元之商 譽已於損益賬內攤銷,較二零零三年上半年 增加港幣一千一百萬元。

### 税項

税項由二零零三年港幣二億一千九百萬元 上升至二零零四年港幣二億八千四百萬元。 二零零四年上半年之税項支出詳情載於中期 報告附註5。

#### 股東回報

中信泰富之主要目標乃增加股東價值,並以 每股盈利作為指引。本公司期望其業務於營 運期間所提供之投資回報能為股東帶來足夠 之股本報酬。

### **Interest Expense**

The Group's interest expense decreased from HK\$215 million to HK\$163 million mainly due to a decrease in borrowing cost.

#### **Amortisation**

Accounting standards require certain adjustments that are unrelated to the cashflow of our businesses. Goodwill – the amount paid for buying a business that exceeds the value of its physical and identifiable assets – must be amortised to the profit and loss account over its useful life not exceeding 20 years. In 2004, HK\$110 million of goodwill was amortised to the profit and loss account, a HK\$11 million increase compared to the first half of 2003.

#### **Taxation**

Taxation increased from HK\$219 million in 2003 to HK\$284 million in 2004. The components of the taxation charge for the half year are set out in Note 5 of the Interim Report.

#### Shareholders' Returns

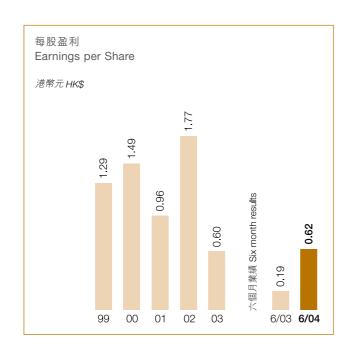
CITIC Pacific's primary objective is to increase shareholder value for which it has used earnings per share as a proxy. The Company expects its businesses to provide returns on investment over their lives that will provide shareholders with an adequate return on equity.

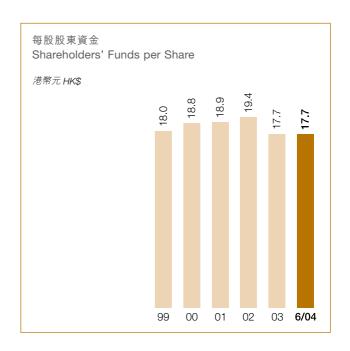
### 每股盈利

截至二零零四年六個月止之每股盈利為港幣 0.62元,較二零零三年同期之港幣0.19元 上升225%。該兩年度之已發行股份數目大致 相同,故每股盈利上升實為溢利上升所致。

### **Earnings per Share**

Earnings per share were HK\$0.62 for the six months ended 2004, an increase of 225% compared with HK\$0.19 for the same period in 2003. The number of shares outstanding in the two years was substantially the same so all the increases in earnings per share was attributable to the increase in profit.





### 每股股東資金

二零零四年六月三十日之每股股東資金為 港幣17.7元,與二零零三年十二月三十一日 之數字相同。

### Shareholders' Funds per Share

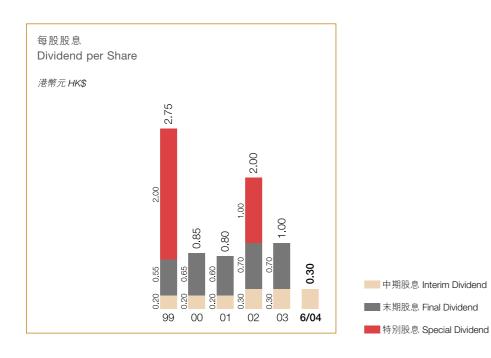
Shareholders' funds per share at 30 June 2004 was HK\$17.7, the same as at 31 December 2003.

### 每股股息

二零零四年之建議宣派中期股息為每股港幣 0.30元,與二零零三年及二零零二年相同。

### Dividend per Share

An interim dividend of HK\$ 0.30 per share is proposed for 2004, the same as in 2003 and 2002.



### 營業額

貨品銷售及服務佔營業額之最大部份,並包括 其他項目如出售資產等。本集團只呈報來自綜 合業務之營業額。綜合業務(不包括共同控制 實體或聯營公司)為稅前溢利提供港幣九億 六千九百萬元之貢獻。

在截至二零零四年六月三十日止六個月,銷售及分銷之營業額較二零零三年同期增加5%。 汽車貿易之營業額上升9%,其他貿易及分銷 之營業額輕微上升1%。特種鋼鐵業之營業額 則受惠於特鋼銷售價格上升,增加53%。至於 信息業之營業額則主要因國際長途電話價格下 跌,減少5%。

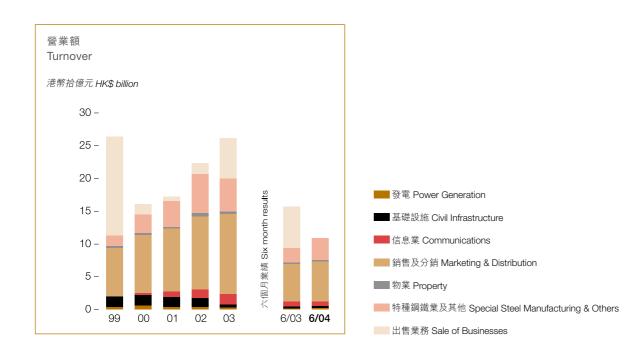
二零零三年之其他營業額,則包括以港幣六十 二億元之代價出售位於上海之橋隧及公路。

#### **Turnover**

The largest component of Turnover is the sale of goods and services, but other items such as sales of assets are included. Only the turnover from businesses included as Consolidated Activities is reported – they contributed HK\$969 million to the net profit before taxation – turnover in jointly controlled or associated companies is not reported.

Marketing & Distribution turnover increased 5% in the six months ended 30 June 2004 compared with the same period in 2003. Motor trading turnover increased 9%, other trading and distribution turnover increased slightly by 1%. Special Steel Manufacturing turnover increased 53% mainly due to increased sales price of special steel, while communications turnover decreased 5% mainly due to the decreased price of international calls.

Other turnover in 2003 included the sales of bridges, tunnels and a road in Shanghai at a consideration of HK\$6.2 billion.



### 資本開支

發電業務之投資,包括增購利港電廠8.7%之 非直接權益,以及增購豐泰電廠20%及北方 聯合電力20%之權益。

特種鋼鐵業務方面,曾於二零零四年一月十 九日公佈計劃增購江陰鋼廠權益之收購已於 二零零四年上半年完成。

合資企業中國國際貨運航空有限公司已於 一月投入運作;而位於上海之物業項目亦持 續發展。

「其他業務」包括向中信資本市場額外注資。在 二零零三年之投資,則包括一個藥業項目。

於今年及去年同期內,銷售及分銷業務均 添置車輛,以拓展汽車租賃業務。

基礎設施業務方面,已投資一間位於上海之 廢料處理廠。

於二零零四年六月三十日,本集團已簽約資 本承擔為港幣四十八億元。

### **Capital Expenditure**

Investment in the power sector included the acquisition of an additional indirect interest of 8.7% in Ligang Power Station, an additional 20% interest in Fengtai Power Plant, and 20% of North United Power.

In the Special Steel Manufacturing sector, the acquisition of additional interests in the Jiangyin Steel Plant described in an announcement dated 19 January 2004 was completed late in the first half of 2004.

The Air China Cargo joint venture began operation in January, while property developments in Shanghai are continuing.

An additional capital contribution to CITIC Capital Markets was made in 'Other Sectors'. In 2003 an investment was made in a pharmaceutical project.

Marketing and Distribution purchased additional vehicles to expand its motor leasing business in both periods.

In the Civil Infrastructure sector, an investment was made in a waste treatment plant in Shanghai.

As at 30 June 2004, the Group's contracted capital commitments were HK\$ 4.8 billion.

資本開支	Capital Expenditure		
港幣百萬元	HK\$ million	1 – 6/2004	1 – 12/2003
 發電	Power Generation	1,184	144
特種鋼鐵業	Special Steel Manufacturing	1,038	537
航空	Aviation	518	_
物業	Property	511	104
其他業務	Other Sectors	269	195
信息業	Communications	134	185
銷售及分銷	Marketing & Distribution	86	211
基礎設施	Civil Infrastructure	50	5

### 集團之流動資金及資本來源

#### 一般政策

中信泰富之策略為保持嚴謹之融資監控,以 及維持高透明度。本集團之融資及現金管理 運作均集中在總公司層次進行,藉以加強集 團之風險管理、監控以及財務資源之運用。

中信泰富致力透過銀行及資本市場分散集資 途徑。融資安排均盡可能配合業務特點及現 金流量情況。在可能及合適之情況下安排有 限或無追索權之項目融資。

中信泰富之業務主要集中在香港及中國兩地,因此,集團需承受港元、美元及人民幣外滙波動之風險。中信泰富透過借貸或利用外滙合約安排,以有關資產或現金收益之幣種為非港元資產進行融資,務求將貨幣風險降至最低。由於中國之金融市場有所局限、加上監管限制(特別是現時人民幣未能自由兑换,以及國內之外滙遠期市場尚未發展),故上述目標未能時常達致。此外,由於「註冊資本」(一般規定不得少於有關項目之總投資額25%)必須以美元或港元投入,因此本集團之人民幣淨資產將不斷增加。在二零零四年六月三十日,本集團約29%之資產位於中國內地。

為穩定利息開支,集團致力維持適當之固定 息率/浮動息率借貸。集團在考慮整體市場 趨勢、集團之現金流量以及利息倍數比率後 決定利率對沖比率。本集團亦積極安排利率 掉期交易,從而控制長期利率風險。

### **Group Liquidity and Capital Resources**

#### **General Policies**

The Group's policy is to maintain a high degree of financial control and transparency. Financing and cash management activities are centralised at head office level to enhance risk management, control and the best utilisation of financial resources of the Group.

Funding sources are diversified through utilisation of both the banking and capital market. To the extent it is possible, financings are arranged to match business characteristics and cash flows. Limited or non-recourse project finance is employed when it is available and appropriate.

CITIC Pacific conducts business mainly in Hong Kong and mainland China, therefore is subject to market risk in the foreign exchange rate of the HK Dollar, US Dollar and Renminbi. To minimise currency exposure, non Hong Kong dollar assets are usually financed in the same currency as the asset or cash flow from it, either by borrowing or using foreign exchange contracts. Achieving this objective is not always possible due to limitation in financial markets and regulatory constraints, particularly on investment into mainland China as currently, the Renminbi is not a free convertible currency and an on-shore forward market has not been developed. In addition, 'Registered Capital', which is usually accounted for no less than 25% of the total project investment amount, is required to be paid in US or HK Dollars. As a result, CITIC Pacific has an increasing exposure to the Renminbi. As of 30 June 2004, around 29% of the Group's assets were based in mainland China.

The Group aims to maintain a suitable mixture of fixed rate / floating rate borrowings in order to stabilise interest costs despite rate movements. Interest rate hedging ratio is determined after taking into consideration of the general market trend, the Group's cash flow pattern and interest coverage ratio. The Group actively employs interest rate swap transactions to manage long term interest risk.

本公司只利用衍生工具對沖利率及滙率風險,嚴禁進行投機買賣。交易對手之信貸風險亦會審慎分析。一般而言,本公司只與信貸評級達A級或以上之金融機構交易,而本集團為了控制信貸風險,亦會考慮交易對手向本集團提供之信貸額。

### 現金流量

由於本集團之大部份債項由控股公司安排, 故各項業務為本公司帶來的現金流量淨額, 乃衡量本公司償還債項能力之重要指標。 期內,本集團之現金流量持續穩定強勁。 以下為期內各業務之現金流量概覽: The Company only uses derivative transactions for interest rate and currency hedging purposes, speculative trading is prohibited. Counterparties' credit risks are carefully reviewed. In general, the Company only deals with financial institutions with credit rating of single A or above. The counterparties' lending exposure to the Group is also an important consideration as a means to control credit risk.

#### Cash Flow

By design, most of the Group's debt is raised at the holding company level. As such, the net amount of cash flow from each business to the Company is an important indicator as to the Company's ability to service its debts. During the period, the Group's cash flow remained stable and strong. Following is a summary of the cash contribution by each business segment for the period:

截至六月三十日止六個月 For the six months ended 30 June

港幣百萬元	HK\$ million	2004	2003
基本建設	Infrastructure		
發電	Power Generation	148	185
基礎設施	Civil Infrastructure	180	158
信息業	Communications	49	153
航空	Aviation	428	268
物業	Property	525	529
銷售及分銷	Marketing & Distribution	39	62
合計	Total	1,369	1,355



■ 物業 Property



經常性收入之每股現金流量 From Regular Cash Flow per Share

■■ 出售業務之每股現金流量 From Cash Flow per Share from the Sale of Businesses

截至六月三十日止六個月

綜合現金流量概覽	Consolidated Cash Flow Summary	For the six months ended 30 June	
港幣百萬元	HK\$ million	2004	2003
現金淨額來自/(投資於)	Net Cash generated from / (invested in)		
綜合業務	consolidated activities	(79)	908
共同控制實體	jointly controlled entities	(1,092)	(85)
聯營公司	associated companies	50	(357)
投資	investments	(66)	324
出售業務權益及有價證券	Sale of business interests and marketable securities	2	210
資本開支及於新業務之投資	Capital expenditure and investment in new businesses	(1,435)	(360)
税項	Tax	(97)	(23)
已支付利息淨額	Net interest paid	(166)	(221)
		(2,883)	396
已支付股息	Dividends paid	(1,533)	(3,720)
借貸增加	Increase in borrowings	2,024	2,445
已行使購股權	Share options exercised	30	_
		521	(1,275)
現金及等同現金之減少	Decrease in cash and cash equivalents	(2,362)	(879)

### 集團債項及流動資金

於二零零四年六月三十日,本集團之借貸總額為港幣一百二十九億元(二零零三年十二月三十一日:港幣一百零五億元),而現金及銀行存款則為港幣三十二億元,負債淨額為港幣九十七億元,二零零三年十二月三十一日之負債淨額出資本總額計算為20%(二零零三年十二月三十一日:11%)。負債淨額之增長,主要由於集團投入電廠、空運、特種鋼鐵業及住宅物業發展等新項目。

### 負債總額

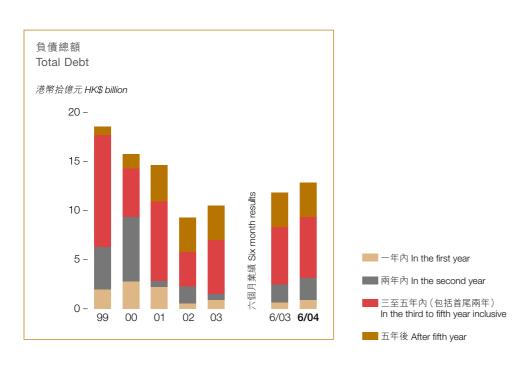
負債總額因上述新投資項目而增加。於二零 零四年六月三十日,將於二零零五年底到期 之借貸佔負債總額11%,而本集團於該日之 銀行存款為港幣三十二億元,超過於二零零 四年下半年到期償還之貸款。

### **Group Debt and Liquidity**

As of 30 June 2004, the Group's total outstanding debt was HK\$12.9 billion (31 December 2003: HK\$10.5 billion), cash and deposits with banks were HK\$3.2 billion giving a net debt of HK\$9.7 billion compared to HK\$5 billion at 31 December 2003. Leverage, measured by the net debt to total capital, was 20% (31 December 2003: 11%). The increase in net debt was mainly due to the new investments in power plants, air cargo, special steel manufacturing and residential property development.

#### **Total Debt**

Total debt increased due to new investments as mentioned above. The debt at 30 June 2004 that will be mature upto end of 2005 amounted to 11% of the total debt and at that date the Group had deposits with banks of HK\$3.2 billion exceeding the loans due for repayment in second half of 2004.



於二零零四年六月三十日,在貨幣掉期前 後本集團之借貸與現金及存款結餘之幣種 如下: The denomination of the Group's borrowings before and after currency swaps as well as cash and deposit balances in various currencies as of 30 June 2004 were summarised as follows:

幣種	Denomination	港元	美元	人民幣	日圓	其他	總計
港幣百萬元等值	HK\$ million Equivalent	HK\$	US\$	Renminbi	Yen	Other	Total
原本幣種之借貸	Borrowings in original currency	7,035	4,492	555	577	201	12,860
貨幣掉期後之借貸	Borrowings after Currency Swaps	8,933	2,594	555	577	201	12,860
現金及存款	Cash and Deposits	394	1,667	831	236	22	3,150
掉期後之借貸(現金)淨額	Net Borrowings (Cash) after Swaps	8,539	927	(276)	341	179	9,710

此外,中信泰富採用了於衍生工具內所述之 外滙遠期/期權合約工具。 In addition, the Company entered into currency forward / option contracts as described under 'Derivative Products'.

### 備用融資來源

於二零零四年六月三十日,在本集團尚未提 用之備用信貸中,港幣七十五億元為獲承諾 之長期貸款,港幣十五億元為貨幣市場信貸 額,而港幣十九億元則為備用貿易信貸額。

### **Available Sources of Financing**

As of 30 June 2004, the Group's undrawn available facilities consists of HK\$7.5 billion in committed long term loans and HK\$1.5 billion of money market lines. In addition, available trade facilities amounted to HK\$1.9 billion.

		信貸總額	未償還金額	備用信貸
港幣百萬元	HK\$ million	Total Facilities	Outstandings	Available Facilities
獲承諾貸款	Committed Facilities			
銀行貸款	Bank Loans	15,486	7,976	7,510
全球債券	Global Bonds	3,510	3,510	_
私人配售	Private Placement	780	780	_
獲承諾總額	Total Committed	19,776	12,266	7,510
未獲承諾貸款	Uncommitted Facilities			
貨幣市場信貸額	Money Market Lines	2,051	587	1,464
貿易信貸額	Trade Facilities	2,506	565	1,941

### 未償還負債之到期結構

本集團積極管理及延展集團之債務到期結構,以確保集團每年到期之債務不會超出當年預期之現金流量及集團在該年度為有關債務進行再融資之能力:

### **Maturity Profile of Outstanding Debt**

The Group actively manages and extends its debt maturity profile to ensure that the Group's maturing debt each year will not exceed the anticipated cash flow and the Group's ability to refinance the debt in that year:

港幣百萬元						2009年 及以後	合計	百分率
HK\$ million	2004	2005	2006	2007	2008	2009 and Beyond	Total	Percentage
母公司¹ Parent Company¹	184	90	1,869	2,687	2,965	3,510	11,305	88%
附屬公司 Subsidiaries	573	552	252	115	63	-	1,555	12%
到期債務 Maturing Debt	757	642	2,121	2,802	3,028	3,510	12,860	100%
百分率 Percentage	6%	5%	16%	22%	24%	27%	100%	

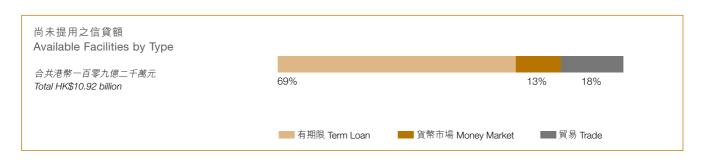
<sup>1.</sup> 包括一間專為特定目的而成立之全資附屬公司所發 行總值四億五千萬美元之全球債券。

#### 財務狀況一覽

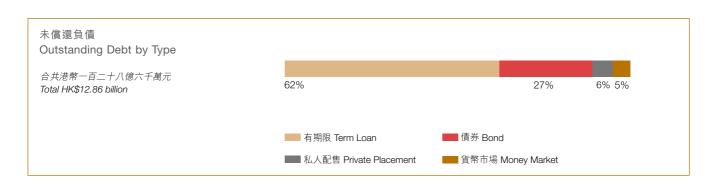
以下為本集團於二零零四年六月三十日之負債 所涉及類別、利率、到期年份以及幣種分析:

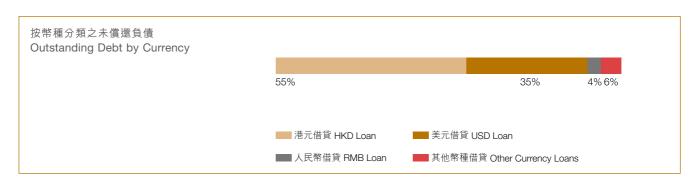
### Financial Position at a Glance

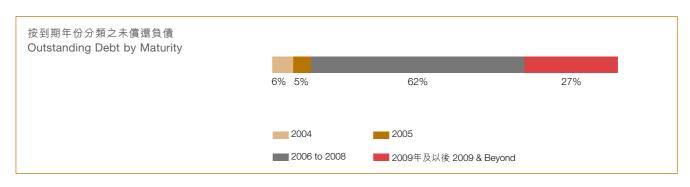
The charts below show the type, interest rate, maturity and currency profiles of borrowings of the Group as at 30 June 2004:

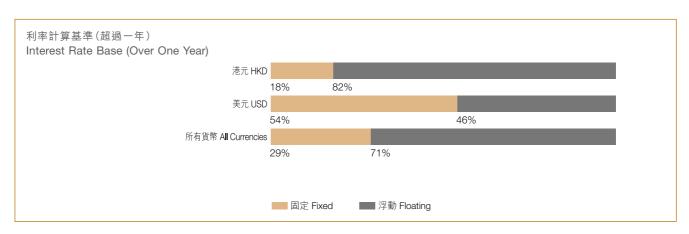


<sup>1.</sup> Including a US\$450 million global bond which was issued by a wholly owned special purposes vehicle.









### 財務擔保及抵押資產

於二零零四年六月三十日,未反映在本公司 及其附屬公司之綜合負債之擔保合共約港幣 六億七千四百萬元,主要包括中信泰富按其 控股比例為吉林發電廠之銀行融資所提供之 擔保。

於二零零四年六月三十日,為數港幣七千 九百萬元之資產用作附屬公司銀行信貸之 抵押,主要涉及大昌行於海外之貿易業務。

### 共同控制實體及聯營公司之 債務/現金

基於會計原因,本集團部份業務已分類為 共同控制實體或聯營公司。以下為共同控制 實體及聯營公司於二零零四年六月三十日之 債務/現金詳情,根據香港普遍被採用之會計 準則,此等債務/現金並不包括在集團之綜合 賬目內。

### **Financial Guarantees and Pledged Assets**

The aggregate amount of guarantees given by the Company and its subsidiaries which were not included in consolidated borrowings was approximately HK\$674 million as of 30 June 2004, primarily related to a guarantee to support CITIC Pacific's share of the loan facilities at Jilin Power Station.

As at 30 June 2004, assets of HK\$79 million were pledged to secure banking facilities utilised by subsidiaries, mainly related to Dah Chong Hong's trading business overseas.

## Debt / Cash in Jointly Controlled Entities and Associated Companies

For accounting purposes, some of the Group's businesses are classified as jointly controlled entities and associated companies. The following table shows the debt / cash position of jointly controlled entities and associated companies as of 30 June 2004 which under Hong Kong generally accepted accounting standards is not consolidated into the Group's accounts.

		19,798	6,069	657
其他	Others	(897)	(449)	
物業	Property	(338)	(126)	
銷售及分銷	Marketing & Distribution	n 741	372	
航空	Aviation	13,945	3,387	
信息業	Communications	1,000	617	
基礎設施	Civil Infrastructure	2,904	1,070	
發電	Power Generation	2,443	1,198	657
基本建設	Infrastructure			
港幣百萬元	HK\$ million	(Cash)	to CITIC Pacific	its subsidiaries
業務分類	Business Sector	Total Net Debt/	(Cash) attributable	guaranteed by CITIC Pacific or
			Proportion of Net Debt/	Amount of debt
		(現金)	之負債淨額/(現金)	公司擔保之負債
		總負債淨額/	中信泰富應佔	獲中信泰富或其附屬

又一城及愉景灣項目全部由股東出資,並無向外借貸;除了上表所列及於財務擔保所述 有關吉林發電廠之財務擔保外,其他聯營公 司及共同控制實體為本身業務進行之融資均 對股東無任何追索權。 Festival Walk and Discovery Bay are financed by their shareholders and do not have external borrowings; other associated companies and jointly controlled entities raise debt to finance their operational activities without recourse to their shareholders, except for Jilin Power Station as declared under Financial Guarantees and shown in the above table.

### 衍生工具

中信泰富以不同形式之金融工具(包括衍生 工具)調控利率及滙率波動之風險。

本公司利用利率掉期,遠期利率協議及利率期權合約對沖風險或更改其借貸之利率性質。於二零零四年六月三十日,本公司共有合面值港幣八十五億元之利率掉期/期權合約。在利率掉期後,本集團之實際浮動利率借貸為港幣九十億元,佔借貸總額之70%,其餘借貸則實際上以固定利率計息。

於截至二零零四年六月三十日止六個月之加權平均借貸成本(包括費用及對沖成本)約為3.4%,去年同期則為4.6%。

本集團業務之基本現金流量主要以港幣或人 民幣為貨幣單位。公司通過訂立外滙掉期、 遠期及期權合約等手段,務求將美元借貸及 利率風險降至最低。於二零零四年六月三十 日,此等合約合共五億七千萬美元。

為了對沖來自中國多個項目之預期應收股息,本公司亦已訂立人民幣不交收遠期合約(「NDF」合約)。此等股息原本以人民幣為貨幣單位,在支付時必須兑換為美元。於二零零四年六月三十日,本公司之人民幣不交收遠期合約合共三千五百萬美元。

#### **Derivative Products**

CITIC Pacific employs a combination of financial instruments, including derivative products, to manage its exposure to fluctuations in interest and currency rates.

The Company uses interest rate swaps, forward rate agreements and interest rate option contracts to hedge exposures or to modify the interest rate characteristics of its borrowings. As of 30 June 2004, the Company had outstanding interest rate swap / option contracts with a notional amount of HK\$8.5 billion. After the swaps, effectively HK\$9.0 billion or 70% of the Group's total borrowings were paying floating rate and the remaining were effectively paying fixed rate of interest.

The overall weighted average all-in cost of debt (including fees and hedging costs) for the six months ended 30 June 2004 was about 3.4%, compared with 4.6% for the same period last year.

The underlying cash flow of the Group's businesses is mainly in HK dollars or in Renminbi. To minimise potential US dollar debt and interest exposures, the Company entered into foreign exchange swap, forward and option contracts. As of 30 June 2004, such contracts outstanding amounted to US\$570 million.

The Company also entered into Renminbi Non Deliverable Forward or known as 'NDF' contracts for purpose of hedging the projected dividend receivable from various projects in the mainland. These dividends are originally denominated in Renminbi and required to be converted to USD at time of the payment. As of 30 June 2004, total outstanding NDF contracts amounted to US\$35 million.

根據本公司之計算或根據向主要金融機構索 取之市值報表顯示,於二零零四年六月三十 日,集團全部衍生工具交易之公平價值總額 約為正數值港幣一千七百萬元。 Based on the Company's calculation and / or the mark to market price quotation obtained from major financial institutions, the aggregate fair value of all the outstanding derivative transactions as at 30 June 2004 was approximately a positive value of HK\$17 million.

### 或然負債

於二零零四年六月三十日,本集團之或然負 債與去年底比較並無重大轉變。

### 槓桿比率

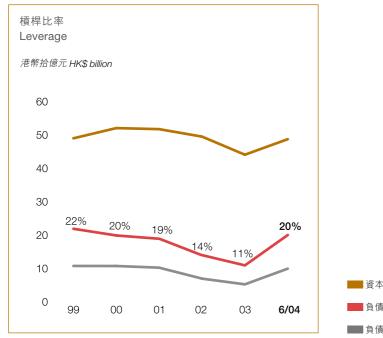
於二零零四年六月三十日,負債淨額佔資本 總額20%,而二零零三年底則為11%。

### **Contingent Liabilities**

As at 30 June 2004, the Group's contingent liabilities had not changed significantly from the last year end.

### Leverage

Net debt divided by total capital was 20% at 30 June 2004 compared with 11% at the end of 2003.



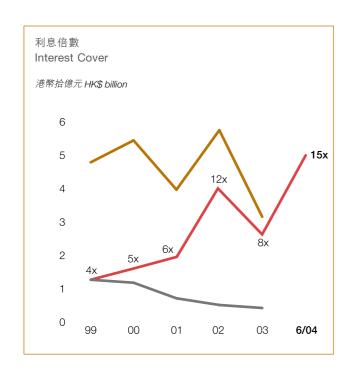
■ 資本總額 Total Capital
■ 負債淨額佔資本總額% Net Debt/Total Capital %

### 利息倍數

截至二零零四年六月三十日止六個月,不包括利息支出、税項、折舊及攤銷之溢利淨額除以利息支出為15.1, 而二零零三年同期則為6.3,原因為溢利上升225%,及利息支出總額減少24%。

### **Interest Cover**

EBITDA divided by interest expense for the six months ended 30 June 2004 was 15.1 compared to 6.3 in the same period in 2003, due to the 225% increase in profit and a 24% decrease of total interest expenses.



■ 不包括利息支出、税項、折舊及攤銷之溢利淨額 EBITDA

■ 不包括利息支出、税項、折舊及攤銷之溢利淨額佔利息支出(x = 倍)
EBITDA/Interest Expense (x = times)

■ 利息支出 Interest Expense

#### 借貸承諾

為了管理集團借貸結構以及債項方面之規定,中信泰富已制訂一套標準借貸承諾。財務承諾包括資本淨值最低保證、借貸總額佔資本淨值之最高比率以及抵押資產佔集團總資產之上限。在二零零四年六月三十日,本集團均符合其所有借貸承諾。

#### 信貸評級

穆迪投資及標準普爾給予本公司之外幣長期 信貸投資評級分別為Baa3及BBB-。兩項評 級均顯示本公司目前之信貸前景穩定,反映 中信泰富之財務狀況健全,包括負債比率 低、業務多元化及現金流量強勁等有利條 件。截至二零零四年六月三十日止六個月, 集團之槓桿比率(根據負債淨額佔資本總額計 算)為20%,而利息倍數(根據不包括利息支 出、税項、折舊及攤銷之溢利淨額除以利息 支出計算)則為15.1。集團深信,本集團之上 述財務指標反映集團財務穩健、實力雄厚。 本公司之目標為維持既有之穩健財務政策, 務求進一步提升其信貸評級。

#### 前瞻聲明

本中期報告載有若干涉及本集團財政狀況、 業績及業務之前瞻聲明。該等前瞻聲明乃本 公司對未來事件之預期或信念,且涉及已知 及未知風險及不明朗因素,而此等因素足以 令實際業績、表現或事態發展與該等聲明所 表達或暗示之情況存在重大差異。

前瞻聲明涉及固有風險及不明朗因素。敬請 注意:多項因素均可令實際業績有別於任何 前瞻聲明所預測或暗示之業績;在若干情況 下,更可能存在重大差異。

#### **Loan Covenants**

Over the years, CITIC Pacific has developed a set of standard loan covenants to facilitate the management of its loan portfolio and debt compliance. The financial covenants are generally limited to minimum net worth undertaking; a maximum ratio of total borrowings to net worth and a limit on the amount of pledged assets as a percentage of the Group's total assets. As at 30 June 2004, CITIC Pacific is in compliance with all of its loan covenants.

### **Credit Ratings**

The Company has been assigned an investment grade foreign currency long term credit rating of Baa3 by Moody's Investor Service and BBB- by Standard & Poor's. For both ratings, the current credit outlook is stable, reflecting CITIC Pacific's strong financial profile including low leverage, diversified business and strong cashflow. The Group's leverage, measured by the net debt to total capital, was 20%. Interest cover, defined as EBITDA divided by interest expense, was 15.1 for the six months ended 30 June 2004. We believe that these financial indicators demonstrated the Group's financial strength. The Company's objective is to maintain its financial discipline aiming to improve its credit rating going forward.

### **Forward Looking Statements**

This Interim Report contains certain forward looking statements with respect to the financial condition, results of operations and business of the Group. These forward looking statements represent the Company's expectations or beliefs concerning future events and involve known and unknown risks and uncertainty that could cause actual results, performance or events to differ materially from those expressed or implied in such statements.

Forward looking statements involve inherent risks and uncertainties. Readers should be cautioned that a number of factors could cause actual results to differ, in some instances materially, from those anticipated or implied in any forward looking statement.

## 人力資源 Human Resources

本集團之僱員人數上升了3.6%,由二零零三年十二月底的12,174人升至二零零四年六月底的12,611人。隨著中信泰富加強集團在國內之發展及投資,內地僱員人數亦創出新高,達8,376人。香港及全球各地之員工人數則維持穩定,分別為4,000人及235人。截至二零零四年六月三十日止六個月之僱員成本總額為港幣六億七千六百萬元。

集團在過去數年所推行之提升效率措施,已 成為成本管理及提升工作水平的焦點。在非 典型肺炎過後,本港鄰近地區之營商環境逐 步改善,集團內數行業對人手需求重拾升 軌,管理層就此已作出相應的部署。

中信泰富致力提供健康之企業環境,讓員工各展所長。隨著中港兩地跨境商業活動越趨頻繁,集團鼓勵並積極推動兩地業務之融合及兩地員工知識交流及技術轉移。本集團除了提供在職培訓及發展課程,藉以協助員工改善工作表現及為將來發展做好準備,亦舉辦多項有益身心之活動,鼓勵員工參與,達到強身健體之目的。

中信泰富在每年下半年檢討僱傭條件,以確保員工之整體薪酬及福利對內公平公正,對外與大型機構之水平相若。集團在制訂有關僱傭方案時,均會考慮市場數據、業界標準及最新趨勢。集團將繼續確保其薪酬政策足以反映員工個人表現。在過去六個月,集團之人力資源管理政策或程序並無主要改動。

中信泰富及其員工一直支持慈善工作及推廣 教育、環保、康體、文化及藝術活動,積極 贊助及參與在香港、國內及海外舉辦之有關 活動。 The headcount of the Group increased by 3.6%, from 12,174 at the end of December 2003 to 12,611 at the end of June 2004. The number of employees in the mainland reached a new high of 8,376 as the Group continues to step up its development and investment in China. The headcount in Hong Kong and the rest of the world remains stable at 4,000 and 235 respectively. The total staff cost for the six months ended 30 June 2004 was HK\$676 million.

As reported previously, the efficiency enhancement measures undertaken by the Group in the last few years have brought new focus on cost management and performance achievement. With the recovery of trading conditions in the region after the SARS outbreak, the Group is aware of the renewed demand on manpower in several industries and is reacting appropriately.

CITIC Pacific is committed to providing a healthy organizational environment for individual's development. With the ever growing cross-border business activities between Hong Kong and the mainland, the Group encourages and is actively promoting business integration, knowledge sharing and skills transfer between staff in the two territories. In addition to providing job-related training and development programmes aimed at helping employees improve work performance and preparing for future development, the Group also organizes and encourages staff to participate in wellness/fitness activities that are conducive to good health and well-being.

In the latter half of every year, CITIC Pacific conducts reviews on the terms and conditions of employment to ensure that the overall compensation and benefits offered to staff are internally equitable and externally compatible with major employers. Market data, along with industry practices and emerging trends, are taken into consideration when formulating related staff programmes. The Group will continue to ensure that its compensation policies are reflective of individual performance. No major amendment to human resource management policy or procedure has been executed in the last 6 months.

CITIC Pacific and its staff continue to support charitable work and the promotion of education, environmental protection, sports, culture and the arts by sponsorship and participation in related activities in Hong Kong, the mainland and overseas countries.

### 公司管治

## Corporate Governance

中信泰富致力在公司管治方面達致卓越 水平。有關董事會之運作、內部監控系統、 審核委員會、薪酬委員會、公司紀律守則、 以及財務報告詳情,載於二零零三年年報 第55頁。

董事會現由十名執行董事及六名非執行董事 組成。根據香港聯合交易所有限公司證券上 市規則(「上市規則」),在該六名非執行董事 中,四名具有「獨立|身份。

審核委員會已聯同本公司之管理層、內部審核人員、以及本公司之外聘核數師審閱本中期報告,並建議董事會採納。審核委員會由兩名獨立非執行董事韓武敦先生(主席)及陸鍾漢先生連同一名非執行董事張偉立先生組成。審核委員會成員中具有不同行業的豐富經驗和包括會計及財務方面的專業經驗。

本中期賬目乃根據香港會計準則第25號「中期財務報告」編製,並經由本公司獨立核數師羅兵咸永道會計師事務所根據核數準則第700號「審閱中期財務報告的委聘」進行審閱,惟審閱範圍並不包括上市聯營公司國泰航空有限公司之業績。

本公司已採納上市規則附錄十所載之「上市公司董事進行證券交易的標準守則」。在向所有董事作出具體查詢後,彼等於截至二零零四年六月三十日止六個月內均已遵守上述守則所規定之標準。

於期內,本公司均遵守上市規則附錄十四所 載之最佳應用守則之規定。 CITIC Pacific is committed to excellent standards of corporate governance and a full description of the operation of the Board, system of internal control, Audit Committee, Remuneration Committee, Codes and financial reporting may be found on page 55 of the 2003 Annual Report.

The Board currently comprises ten executive and six non-executive directors of whom four are 'independent' under the Rules Governing the Listing of Securities on The Stock Exchange of Hong Kong Limited (the 'Listing Rules').

The Audit Committee has reviewed the Interim Report with management and the Company's internal and external auditors and recommended its adoption by the Board. The Audit Committee is consisted of two independent non-executive directors, Messrs. Alexander Reid Hamilton (Chairman) and Hansen Loh Chung Hon and one non-executive director, Mr Willie Chang. The Committee members possess diversified industrial and professional experience including that of accounting and finance.

The Interim Accounts, which are prepared in accordance with SSAP 25 'Interim Financial Reporting', have been reviewed by the Company's independent auditors PricewaterhouseCoopers in accordance with the Auditing Standard SAS 700 'Engagements To Review Interim Financial Reports' except that the scope did not extend to the results of the listed associated company, Cathay Pacific Airways Limited.

The Company has adopted the Model Code for Securities Transactions by Directors of Listed Companies contained in Appendix 10 of the Listing Rules. Having made specific enquiry, all Directors have complied with the required standard set out in the Model Code throughout the six months ended 30 June 2004.

Throughout the period, the Company was in compliance with the Code of Best Practice contained in Appendix 14 of the Listing Rules.

### 公司資料

## **Corporate Information**

#### 總辦事處及註冊辦事處

香港中環添美道一號中信大廈三十二樓

電話: 2820 2111 圖文傳真: 2877 2771

#### 網址

www.citicpacific.com 載有中信泰富之業務 簡介、向股東發放之整份年報及財務摘要報 告、公佈、新聞稿及其他資料。

#### 證券編號

香港聯合交易所: 0267 彭博資訊: 267 HK 路透社: 0267. HK

美國預託證券編號: CTPCY CUSIP參考編號: 17304K102

#### 股份過戶登記處

有關股份轉讓、更改名稱或地址、或遺失股票等事宜,股東應聯絡本公司之股份過戶登記處登捷時有限公司(地址為香港灣仔告士打道五十六號東亞銀行港灣中心地下),亦可致電29801333,或圖文傳真至28108185。

#### 年報及中期報告

股東可向股份過戶登記處索取年報及中期報告的印刷本。其他人士應聯絡公司秘書,電話號碼為 2820 2111, 圖文傳真號碼為 2877 2771, 或按 contact@citicpacific.com 發送電郵以索取有關的印刷本。

#### 投資者關係

投資者、股東及研究分析員可聯絡投資者關係 部門,電話號碼為2820 2004,圖文傳真號碼為 2104 6632,或按investor.relations@citicpacific.com 發送電郵。

#### 財務日程

暫停辦理過戶登記:二零零四年九月十三日至

二零零四年九月十七日

派發中期股息: 二零零四年九月二十二日

#### Headquarters and Registered Office

32nd Floor, CITIC Tower, 1 Tim Mei Avenue, Central, Hong Kong

Telephone: 2820 2111

Fax: 2877 2771

#### Website

www.citicpacific.com contains a description of CITIC Pacific's business, copies of both the full and summary financial reports to shareholders, announcements, press releases and other information.

#### Stock Codes

The Stock Exchange of Hong Kong: 0267

Bloomberg: 267 HK Reuters: 0267. HK

American Depositary Receipts: CTPCY CUSIP Reference No: 17304K102

#### **Share Registrars**

Shareholders should contact our Registrars, Tengis Limited, Ground Floor, Bank of East Asia Harbour View Centre, 56 Gloucester Road, Wanchai, Hong Kong on 2980 1333, or by fax: 2810 8185, on matters such as transfer of shares, change of name or address, or loss of share certificates.

#### **Annual and Interim Reports**

Shareholders may obtain printed copies of annual and interim reports from the Registrars. Others should contact the Company Secretary on 2820 2111 or fax: 2877 2771 or at contact@citicpacific.com for a printed report.

#### **Investor Relations**

Investors, shareholders and research analysts may contact the Investor Relations Department by telephone at 2820 2004, by fax: 2104 6632 or at investor.relations@citicpacific.com.

#### Financial Calendar

Closure of Register: 13 September 2004 to 17 September 2004

Interim Dividend payable: 22 September 2004

## 綜合損益賬

## Consolidated Profit and Loss Account

截至六月三十日止六個月一未經審核 for the six months ended 30 June – unaudited

		附註		
以港幣百萬元計算 ————————————————————————————————————	in HK\$ million	Note	2004	2003
營業額	Turnover		10,872	15,695
綜合業務溢利	Profit from Consolidated Activities	3	1,075	1,025
所佔溢利減虧損	Share of Profits Less Losses of			
共同控制實體	Jointly Controlled Entities		170	148
聯營公司	Associated Companies		730	(239)
財務支出淨額	Net Finance Charges	4	(110)	(184)
除税前溢利	Profit before Taxation		1,865	750
税項	Taxation	5	(284)	(219)
除税後溢利	Profit after Taxation		1,581	531
少數股東權益	Minority Interests		(218)	(112)
股東應佔溢利	Profit Attributable to Shareholders		1,363	419
股息	Dividends	6		
建議中期股息	Interim Dividend Proposed		(657)	(657)
每股盈利(港幣元)	Earnings per Share (HK\$)	7		
基本	Basic		0.622	0.191
<b>攤</b> 薄	Diluted		0.622	N/A
每股股息(港幣元)	Dividend per Share (HK\$)			
中期	Interim		0.30	0.30

## 綜合資產負債表 Consolidated Balance Sheet

			未經審核 二零零四年	已審核 二零零三年
		附註	六月三十日	十二月三十一日
以港幣百萬元計算	in HK\$ million	Note	Unaudited 30 June 2004	Audited 31 December 2003
固定資產	Fixed Assets		16,307	15,526
共同控制實體	Jointly Controlled Entities		5,330	4,085
聯營公司	Associated Companies		23,678	22,805
投資	Investments		1,060	1,027
商譽	Goodwill		91	223
遞延税項資產	Deferred Tax Assets		88	85
流動資產	Current Assets			
待售物業	Properties held for sale		335	336
存貨	Inventories		2,274	1,880
應收賬項、應收賬款、按金 及預付款項	Debtors, accounts receivable, deposits and prepayments	8	5,158	4,248
現金及銀行存款	Cash and bank deposits		3,150	5,511
			10,917	11,975
流動負債	Current Liabilities			
銀行貸款、其他貸款及透支	Bank loans, other loans and overdrafts			
有抵押	secured		73	49
無抵押	unsecured		827	826
應付賬項、應付賬款、按金 及應付款項	Creditors, accounts payable, deposits and accruals	8	3,804	3,912
税項撥備	Provision for taxation		141	108
			4,845	4,895
——————————— 流動資產淨額	Net Current Assets		6,072	7,080
	Total Assets Less Current Liabilities		52,626	50,831
長期借款	Long Term Borrowings		(11,960)	(9,653)
遞延税項負債	Deferred Tax Liabilities		(323)	(325)
			40,343	40,853
資金來源	Financed by			
股本	Share Capital		876	875
儲備	Reserves		37,250	36,419
建議股息	Proposed Dividend		657	1,532
股東資金	Shareholders' Funds		38,783	38,826
少數股東權益	Minority Interests		1,560	2,027
			40,343	40,853

## 綜合現金流量表

## Consolidated Cash Flow Statement

截至六月三十日止六個月一未經審核 for the six months ended 30 June - unaudited

以港幣百萬元計算	in HK\$ million	2004	2003
綜合業務之現金流量	Cash Flows from Consolidated Activities		
扣除財務支出淨額後之綜合業務溢利	Profit from Consolidated Activities after Net Finance Charges	965	841
利息開支淨額	Net interest expense	98	173
來自投資收益	Income from investments	(217)	(177)
折舊及攤銷	Depreciation & amortisation	330	296
商譽攤銷	Amortisation of goodwill	7	5
出售固定資產之虧損	Loss on disposal of fixed assets	15	-
固定資產之減值	Impairment loss of fixed assets	9	-
出售附屬公司之溢利	Profit on disposal of subsidiary company	_	(2)
出售投資之溢利	Profit on disposal of investments	-	(325)
未計營運資金變動之經營溢利	Operating Profit before Working Capital Changes	1,207	811
存貨增加	Increase in inventories	(256)	(66)
應收賬項、應收賬款、按金及 預付款項增加	Increase in debtors, accounts receivable, deposits and prepayments	(791)	(473)
上市投資減少	Decrease in listed investments	(751)	(470)
應付賬項、應付賬款、按金及	(Decrease) / increase in creditors, accounts payable,		'
應付款項(減少)/增加	deposits and accruals	(251)	635
外幣滙率影響	Effect of foreign exchange rates	12	_
綜合業務產生之現金	Cash Generated from Consolidated Activities	(79)	908
已收利息	Interest received	36	13
已付利息	Interest paid	(202)	(234)
已付所得税	Income taxes paid	(97)	(23)
綜合業務之現金淨額	Net Cash from Consolidated Activities	(342)	664

以港幣百萬元計算	in HK\$ million	2004	2003
用於投資業務之現金流量	Cash Flows used in Investing Activities		
購入附屬公司	Purchase of subsidiary company	34	8
購入附屬公司權益之增加	Purchase of additional interests in a subsidiary company	(383)	_
購入固定資產	Purchase of fixed assets	(1,103)	(381)
於共同控制實體之投資	Investment in jointly controlled entities	(1,053)	(94)
於聯營公司之投資	Investment in associated companies	(846)	-
出售固定資產所得	Proceeds on disposal of fixed assets	17	21
出售投資所得	Proceeds on disposal of investments	2	188
出售附屬公司	Disposal of subsidiary companies	-	14
借予共同控制實體之貸款增加	Increase in loans to jointly controlled entities	(60)	-
投資之(增加)/減少	(Increase) / decrease in investments	(80)	181
借予聯營公司之貸款減少/(增加)	Decrease / (increase) in loans to associated companies	302	(720)
從聯營公司之股息收入	Dividend income from associated companies	594	363
從共同控制實體之股息收入	Dividend income from jointly controlled entities	21	9
從各項投資所得收益	Income from investments	14	143
用於投資業務之現金淨額	Net Cash used in Investing Activities	(2,541)	(268)
來自融資之現金流量	Cash Flows from Financing Activities		
發行股份	Issues of shares	30	_
新借款項	New borrowings	2,860	2,795
償還貸款	Repayment of loans	(644)	(323)
少數股東權益之減少	Decrease in minority interests	(192)	(27)
已派股息	Dividend paid	(1,533)	(3,720)
來自/(用於)融資之現金淨額	Net Cash from / (used in) Financing Activities	521	(1,275)
現金及等同現金之減少淨額	Net Decrease in Cash and Cash Equivalents	(2,362)	(879)
在一月一日之現金及等同現金	Cash and Cash Equivalents at 1 January	5,469	2,513
外幣滙率變動之影響	Effect of Foreign Exchange Rate Changes	_	(2)
在六月三十日之現金及等同現金	Cash and Cash Equivalents at 30 June	3,107	1,632
現金及等同現金結存之分析	Analysis of the Balance of Cash and Cash Equivalents		
現金及銀行存款	Cash and bank deposits	3,150	1,650
銀行透支	Bank overdrafts	(43)	(18)
		3,107	1,632

### 綜合權益變動表

## Consolidated Statement of Changes in Equity

截至六月三十日止六個月一未經審核 for the six months ended 30 June - unaudited

以港幣百萬元計算	in HK\$ million	2004	2003
一月一日	At 1 January	38,826	42,538
所佔聯營公司儲備	Share of Reserve of Associated Company	86	(116)
外幣換算差額	Exchange Translation Differences	11	2
儲備回撥	Reserves Released	-	2
未於綜合損益賬確認之收益/	Net Gain / (Losses) Not Recognised in		
(虧損)淨額	the Consolidated Profit and Loss Account	97	(112)
股東應佔溢利	Profit Attributable to Shareholders	1,363	419
股息	Dividends	(1,533)	(3,720)
已行使購股權	Share Options Exercised		
已收取溢價	Premium received	29	-
已發行股本	Share capital issued	1	
		38,783	39,125

### 賬目附註 Notes to the Accounts

### 1 主要會計政策

本簡明未經審核綜合中期賬目(「本賬目」), 乃根據香港會計師公會所頒佈之香港會計 實務準則(「香港會計準則」)第25號「中期 財務報告」、以及香港聯合交易所有限公司 上市規則附錄16之規定編製。

本 賬 目 應 與 二 零 零 三 年 之 全 年 賬 目 一 併 閱讀。

編製本賬目所採用之會計政策,與編製截至 二零零三年十二月三十一日止年度之全年 賬目所採用者一致。

### 1 Significant Accounting Policies

These condensed unaudited consolidated interim accounts ('the Accounts') are prepared in accordance with Hong Kong Statement of Standard Accounting Practice ('ssap') No. 25 'Interim Financial Reporting' issued by the Hong Kong Society of Accountants and Appendix 16 to the Listing Rules of The Stock Exchange of Hong Kong Limited.

The Accounts should be read in conjunction with the 2003 annual accounts.

The accounting policies used in the preparation of the Accounts are consistent with those used in the annual accounts for the year ended 31 December 2003.

### 2 營業額及分類業務資料

以下為按主要業務分類之集團營業額及未 計財務支出淨額前綜合業務溢利,以及集團 所佔共同控制實體及聯營公司除稅前溢利減 虧損:

### 2 Turnover and Segment Information

An analysis of the Group's turnover and profit from consolidated activities before net finance charges and share of profits less losses before taxation of jointly controlled entities and associated companies by principal activities are as follows:

截至 <b>二零零四年</b> 六月三十日止六個月 <i>以港幣百萬元計算</i>	營業額	綜合 業務溢利 Profit from	所佔共同 控制實體 溢利減虧損 Share of Profits Less Losses of Jointly	所佔 聯營公司 溢利減虧損 Share of Profits Less Losses of	集團合計	分類 業務分配	分類 業務溢利
Six months ended 30 June 2004 in HK\$ million	Turnover	Consolidated Activities	Controlled Entities	Associated Companies	Group Total	Segment Allocations	Segment Profit
按主要業務分析 By principal activity 基礎建設 Infrastructure 發電							
發电 Power Generation	214	173	4	27	204	_	204
信息業							
Communications 航空	736	56	49	32	137	-	137
Aviation	-	_	17	518	535	_	535
基礎設施 Civil Infrastructure	260	161	46	35	242	-	242
特種鋼鐵業	3,206	439			439		439
Special Steel Manufacturing 銷售及分銷	3,200	439	_	_	439	_	439
明日及ガ朝 Marketing & Distribution	6,092	206	14	4	224	(36)	188
物業	,					, ,	
Property	230	182	-	114	296	36	332
其他							
Others	134	20	40	_	60	_	60
減:一般及行政費用 Less: General & Administration Expenses		(162)		_	(162)	_	(160)
Less. General & Administration Expenses		(162)			(102)		(162)
	10,872	1,075	170	730	1,975	_	1,975
財務支出淨額 Net Finance Charges 税項							(110)
Taxation							(284)
除税後溢利 Profit after Taxation							1,581

### 2 營業額及分類業務資料績 2 Turnover and Segment Information continued

截至二零零三年六月三十日止六個月 以港幣百萬元計算	營業額	綜合 業務溢利	所佔共同 控制實體 溢利減虧損 Share of Profits Less Losses of	所佔 聯營公司 溢利減虧損 Share of Profits Less	集團合計	分類 業務分配	分類 業務溢利
Six months ended 30 June 2003 in HK\$ million	Turnover	Profit from Consolidated Activities	Jointly Controlled Entities	Losses of Associated Companies	Group Total	Segment Allocations	Segment Profit
按主要業務分析 By principal activity							
基礎建設 Infrastructure 發電							
Rower Generation 信息業	138	131	16		147	-	147
后忘来 Communications 航空	773	42	55	41	138	-	138
加生 Aviation 基礎設施	-	-	-	(405)	(405)	-	(405)
至啶改剂 Civil Infrastructure 特種鋼鐵業	6,413	465	31	34	530	-	530
行俚蝴蝈果 Special Steel Manufacturing 銷售及分銷	2,092	168	-	-	168	-	168
朝音及刀朝 Marketing & Distribution 物業	5,778	181	9	4	194	(38)	156
初果 Property 其他	205	168	-	87	255	38	293
Others	296	36	37	-	73	_	73
減:一般及行政費用 Less: General & Administration Expenses	_	(166)	-	_	(166)	-	(166)
	15,695	1,025	148	(239)	934		934
財務支出淨額 Net Finance Charges 税項							(184)
Taxation							(219)
除税後溢利 Profit after Taxation							531

### 2 營業額及分類業務資料續

### 2 Turnover and Segment Information continued

以下為按地理區域劃分之集團營業額分析:

An analysis of the Group's turnover by geographical area is as follows:

			十日止六個月 ended 30 June
以港幣百萬元計算	in HK\$ million	2004	2003
按地理區域分析	By geographical area		
香港	Hong Kong	3,649	3,665
中國	Mainland China	6,599	11,513
日本	Japan	226	189
其他	Others	398	328
		10,872	15,695

3 綜合業務溢利已計入及扣除:

**3** The profit from consolidated activities is arrived at after crediting and charging:

			E十日止六個月 ended 30 June
以港幣百萬元計算	in HK\$ million	2004	2003
投資股息收入	Dividend income from investments	214	143
投資溢利淨額	Net gain from investments	-	323
已售存貨成本	Cost of inventories sold	7,659	6,565
折舊及攤銷	Depreciation and amortisation	330	296
商譽攤銷	Goodwill amortisation	7	4

- 4 財務支出淨額(包括利息支出)為港幣 一億六千三百萬元(二零零三年:港幣二億 一千五百萬元)。
- 4 Net finance charges included interest expense of HK\$163 million (2003: HK\$215 million).

- 5 香港利得税根據期內估計應課税溢利按税率17.5%(二零零三年:17.5%)計算。海外税項則根據期內估計應課税溢利,再按本集團經營業務國家當地適用之税率計算。税項撥備將定期作出檢討,以反映法例、慣例及商討情況之改變。詳情如下:
- 5 Hong Kong profits tax is calculated at 17.5% (2003: 17.5%) on the estimated assessable profit for the period. Overseas taxation is calculated on the estimated assessable profit for the period at the rates of taxation prevailing in the countries in which the Group operates. Tax provisions are reviewed regularly to take into account changes in legislation, practice and status of negotiations. Detailed as follows:

以港幣百萬元計算	in HK\$ million	截至六月三十 Six months en <b>2004</b>	
本公司及附屬公司	Company and subsidiary companies		
香港利得税	Hong Kong profits tax	61	53
海外税項	Overseas taxation	82	39
遞延税項	Deferred taxation	(4)	9
		139	101
共同控制實體	Jointly controlled entities		
香港利得税	Hong Kong profits tax	14	9
海外税項	Overseas taxation	16	21
遞延税項	Deferred taxation	6	3
		36	33
聯營公司	Associated companies		
香港利得税	Hong Kong profits tax	51	28
海外税項	Overseas taxation	29	28
遞延税項	Deferred taxation	29	29
		109	85
		284	219

### 6 股息

### 6 Dividends

		截至六月三-	十日止六個月
		Six months e	nded 30 June
以港幣百萬元計算	in HK\$ million	2004	2003
已派二零零三年末期股息:每股港幣0.70元	2003 Final dividend paid: HK\$0.70		
(二零零二年:港幣0.70元) ————————————————————————————————————	(2002: HK\$0.70) per share	1,532	1,532
已派二零零二年特別股息:每股港幣1.00元	2002 Special dividend paid: HK\$1.00		
	per share	_	2,188
建議二零零四年中期股息:每股港幣0.30元	2004 Interim dividend proposed: HK\$0.30		
(二零零三年:港幣0.30元)	(2003: HK\$0.30) per share	657	657

7 每股盈利乃按股東應佔溢利港幣十三億 六千三百萬元(二零零三年:港幣四億一千 九百萬元)計算。

每股盈利乃按期內已發行股份之加權平均數 2,189,998,622股(二零零三年:已發行股份 2,188,460,160股)計算。已攤薄每股盈利則 按2,191,283,820股股份(即期內已發行股份 之加權平均數加上在全部尚餘之購股權獲行 使時將視作以無償方式發行之1,285,198股股 份之加權平均數)計算(二零零三年:由於期 內全部尚餘之購股權在行使時並無攤薄每股 盈利,故並無展示已攤薄每股盈利數字)。 **7** The calculation of earnings per share is based on profit attributable to shareholders of HK\$1,363 million (2003: HK\$419 million).

The basic earnings per share is based on the weighted average number of 2,189,998,622 shares in issue during the period (2003: 2,188,460,160 shares in issue). The diluted earnings per share is based on 2,191,283,820 shares which is the weighted average number of shares in issue during the period plus the weighted average number of 1,285,198 shares deemed to be issued at no consideration if all outstanding options had been exercised (2003: No diluted earnings per share is presented as the exercise of all the options outstanding during the period has no dilutive effect on the earnings per share).

# 8.1 應收賬項、應收賬款、按金及預付款項

# 8.1 Debtors, Accounts Receivable, Deposits and Prepayments

以港幣百萬元計算	in HK\$ million		二零零三年 十二月三十一日 31 December 2003
應收貿易賬項	Trade debtors		
一年內	Within 1 year	1,707	1,954
一年以上	Over 1 year	379	527
		2,086	2,481

### 附註:

- i) 應收貿易賬項已扣除撥備:到期日按發票日期 分類。
- ii) 各營業單位均按照本身情況製訂明確之信貸政策。

#### Note:

- Trade debtors are net of provision and the ageing is classified based on invoice date.
- ii) Each business units has a defined credit policy appropriate to its circumstances.

### 8.2 應付賬項、應付賬款、 按金及應付款項

## 8.2 Creditors, Accounts Payable, Deposits and Accruals

以港幣百萬元計算	in HK\$ million		二零零三年 十二月三十一日 31 December 2003
應付貿易賬項	Trade creditors		
一年內	Within 1 year	1,409	1,718
一年以上	Over 1 year	268	354
		1,677	2,072

- 9 為符合現時呈報形式,比較數字已作調整。
- **9** Comparative figures have been adjusted to conform with the current presentation.

### 核數師的獨立審閱報告 Auditors' Independent Review Report

致中信泰富有限公司董事會(在香港註冊成立的有限公司)

(incorporated in Hong Kong with limited liability)

Introduction

### 引言

本所已按 貴公司指示,審閱第30至41頁所載的中期財務報告。

### 董事及核數師各自的責任

香港聯合交易所有限公司證券上市規則規定,上市公司之中期財務報告的編制須符合香港會計師公會頒佈的會計實務準則第25號「中期財務報告」及其相關規定。董事須對中期財務報告負責,而該報告亦已經董事會批准。

本所之責任是根據審閱之結果,對中期財務 報告出具獨立結論,並按照雙方所協定的應 聘書條款僅向整體董事會報告,除此之外本 報告別無其他目的。本所不會就本報告的內 容向任何其他人士負上或承擔任何責任。

### 已執行的審閱工作

本所已按照香港會計師公會所頒佈的核數準 則第700號「審閱中期財務報告的委聘」進行 審閱工作。惟按照董事指示,審閱範圍不包 括聯營公司國泰航空有限公司的業績,其業 績由董事依據該公司已公佈的中期財務資料 以權益法入賬。 We have been instructed by the company to review the interim financial report set out on pages 30 to 41.

To the Board of Directors of CITIC Pacific Limited

### Respective Responsibilities of Directors and Auditors

The Rules Governing the Listing of Securities on The Stock Exchange of Hong Kong Limited require the preparation of an interim financial report to be in compliance with SSAP 25 'Interim financial reporting' issued by the Hong Kong Society of Accountants and the relevant provisions thereof. The interim financial report is the responsibility of, and has been approved by, the directors.

It is our responsibility to form an independent conclusion, based on our review, on the interim financial report and to report our conclusion solely to you, as a body, in accordance with our agreed terms of engagement and for no other purpose. We do not assume responsibility towards or accept liability to any other person for the contents of this report.

### **Review Work Performed**

We conducted our review in accordance with sAs 700 'Engagements to review interim financial reports' issued by the Hong Kong Society of Accountants, except that the scope of our review, as instructed by the directors, did not extend to the results of an associated company, Cathay Pacific Airways Limited, whose results were equity accounted for by the directors on the basis of its published interim financial information.

審閱工作主要包括向管理層作出查詢,及對中期財務報告進行分析程序,然後根據結果評估 貴公司之會計政策及呈報方式是否貫徹應用(惟已另作披露則除外)。審閱工作並不包括監控測試及核證資產、負債及交易等審計程序。由於審閱的範圍遠較審計為小,故所提供的保證程度較審計為低。因此,本所不會對中期財務報告發表審計意見。

A review consists principally of making enquiries of management and applying analytical procedures to the interim financial report and based thereon, assessing whether the accounting policies and presentation have been consistently applied unless otherwise disclosed. A review excludes audit procedures such as tests of controls and verification of assets, liabilities and transactions. It is substantially less in scope than an audit and therefore provides a lower level of assurance than an audit. Accordingly we do not express an audit opinion on the interim financial report.

### 經修訂的審閱結論一審閱範圍 的限制

按照本所審閱的結果,但此審閱並不作為審計之一部份,除了假若上述限制不存在而可能需要作出的任何修訂外,本所並無發現任何須在截至二零零四年六月三十日止六個月的中期財務報告作出重大修訂之事項。

# Modified Review Conclusion Arising from Limitation of Review Scope

On the basis of our review which does not constitute an audit, with the exception of any modifications that might have been determined to be necessary had the above limitation not existed, we are not aware of any material modifications that should be made to the interim financial report for the six months ended 30 June 2004.

羅兵咸永道會計師事務所 執業會計師

香港, 二零零四年八月二十六日

PricewaterhouseCoopers

Certified Public Accountants

Hong Kong, 26 August 2004

### 法定披露 Statutory Disclosure

### 股息及暫停辦理過户登記手續

董事會已宣佈將在二零零四年九月二十二日 星期三,向在二零零四年九月十七日星期五 名列本公司股東名冊上之股東派發截至二零 零四年十二月三十一日止年度之中期股息每 股港幣0.30元(二零零三年:港幣0.30元)。 本公司將由二零零四年九月十三日星期一起 至二零零四年九月十七日星期五止(包括首尾 兩天)暫停辦理股份過戶登記手續。任何人士 如欲享有上述中期股息,必須在二零零四年 九月十日星期五下午四時三十分前,將所有 過戶文件連同有關股票送達本公司之股份過 戶登記處登捷時有限公司(地址為香港灣仔告 士打道五十六號東亞銀行港灣中心地下),以 辦理股份過戶登記手續。

### 購股權計劃

根據在二零零零年五月三十一日採納之中信泰富股份獎勵計劃二零零零(「該計劃」),董事會可邀請本公司或其任何附屬公司之任何董事、行政人員或僱員接納可認購本公司股份之購股權,而每接納該項邀請則須支付港幣1元。認購價由董事會釐定,價格最少為以下各項之較高者:(i)本公司股份在授出購股權日期於聯交所日報表上所列之收市價;(ii)本公司股份在緊接授出購股權日期前五個營業日在聯交所日報表上所列之平均收市價;及(iii)本公司股份面值。根據該計劃可授出購股權之股份數目上限,不得超出(i)本公司所提出購股權之股份數目上限,不得超出(i)本公司不時之已發行股本或(ii)本公司於採納該計劃當日之已發行股本(以較低者為準)之10%。

### **Dividend and Closure of Register**

The Directors have declared an interim dividend of HK\$0.30 (2003: HK\$0.30) per share for the year ending 31 December 2004 payable on Wednesday, 22 September 2004 to shareholders whose names appear on the Register of Members of the Company on Friday, 17 September 2004. The Register of Members of the Company will be closed from Monday, 13 September 2004 to Friday, 17 September 2004, both days inclusive, during which period no share transfer will be effected. In order to qualify for the interim dividend, all transfers, accompanied by the relevant share certificates, must be lodged with the Company's Share Registrars, Tengis Limited, at Ground Floor, Bank of East Asia Harbour View Centre, 56 Gloucester Road, Wanchai, Hong Kong for registration not later than 4:30 p.m. on Friday, 10 September 2004.

### **Share Option Plan**

Under the CITIC Pacific Share Incentive Plan 2000 ('the Plan') adopted on 31 May 2000, the Board may invite any director, executive or employee of the Company or any of its subsidiaries to subscribe for options over the Company's shares on payment of HK\$1 per acceptance. The subscription price determined by the Board will be at least the higher of (i) the closing price of the Company's share as stated in the Stock Exchange's daily quotations sheet on the date of grant; (ii) the average closing price of the Company's share as stated in the Stock Exchange's daily quotations sheets for the five business days immediately preceding the date of grant and (iii) the nominal value of the Company's shares. The maximum number of shares over which options may be granted under the Plan shall not exceed 10% of (i) the issued share capital of the Company from time to time or (ii) the issued share capital of the Company as at the date of adopting the Plan, whichever is the lower.

在二零零二年五月二十八日,本公司根據該計劃授出合共可認購11,550,000股本公司股份之購股權(「購股權」)(詳見下表),佔當時已發行股本之0.53%,行使價為每股港幣18.20元,全部已獲接納。本公司股份在緊接授出購股權日期前之收市價為港幣18.10元。所有已授出及獲接納之購股權,可在授出購股權日期起計五年內全數或部份行使。於截至二零零四年六月三十日止六個月內,涉及1,650,000股本公司股份之購股權已獲行使,行使價為每股港幣18.20元。於期內,概無任何購股權遭註銷或作廢。

On 28 May 2002 options to subscribe for a total of the 11,550,000 shares in the Company ('Share Options') listed in the table below representing 0.53% of the then issued share capital, at the exercise price of HK\$18.20 per share, were granted under the Plan and all were accepted. The closing price of the Company's share immediately before the date of grant was HK\$18.10. All options granted and accepted can be exercised in whole or in part within 5 years from the date of grant. During the six months ended 30 June 2004, Share Options in respect of a total of 1,650,000 shares in the Company were exercised at HK\$18.20 per share. None were cancelled or lapsed during the period.

		於期初之購股權數目 Number of Share Options at the beginning of the period	期終時購股權數目 Number of Share Options at the end of the period
本公司董事1	Directors of the Company <sup>1</sup>	7,800,000	6,200,000
按持續合約受聘之僱員	Continuous Contract Employees	3,400,000	3,400,000
其他 <sup>2</sup>	Others <sup>2</sup>	350,000	300,000
合計	Total	11,550,000	9,900,000

#### 附註:

- 1. 於截至二零零四年六月三十日止六個月內, 范鴻齡 先生已行使其全部購股權, 涉及1,600,000股本公司 股份。本公司股份在緊接范先生行使其購股權日期前 之加權平均收市價為港幣21.45元。
- 2. 此購股權乃授予按持續合約受聘之前僱員。此購股 權涉及50,000股本公司股份已於截至二零零四年 六月三十日止六個月內行使。本公司股份在緊接行使 此購股權日期前之加權平均收市價為港幣23.40元。

#### Notes:

- 1. Mr Henry Fan Hung Ling has exercised all of his Share Options in respect of 1,600,000 shares in the Company during the six months ended 30 June 2004. The weighted average closing price of the shares in the Company immediately before the date on which his Share Options were exercised was HK\$21.45.
- 2. It is in respect of the options granted to former employees under continuous contract and the options in respect of 50,000 shares in the Company have been exercised during the six months ended 30 June 2004. The weighted average closing price of the shares in the Company immediately before the date on which such Share Options were exercised was HK\$23.40.

### 董事之證券權益

在二零零四年六月三十日,根據證券及期貨條例(「證券及期貨條例」)第352條須予保存之登記名冊內記錄,董事於本公司或任何相聯法團(定義見證券及期貨條例第XV部)股份之權益如下:

### 1.本公司及相聯法團之股份

### **Directors' Interests in Securities**

The interests of the Directors in shares of the Company or any associated corporation (within the meaning of Part XV of the Securities and Futures Ordinance ('SFO')) as at 30 June 2004 as recorded in the register required to be kept under section 352 of the SFO were as follows:

/<u></u>⇒ ≥⊤ TZ

### 1. Shares in the Company and Associated Corporation

#### 股份數目 Number of Shares

陸鍾漢	Hansen Loh Chung Hon	450,000				0.013
國泰航空有限公司	Cathay Pacific Airways Limited					
替任董事)	Mr André Desmarais)	2,100				0.0001
(德馬雷先生之	(alternate director to					
彼得●克萊特	Peter Kruyt					
德馬雷	André Desmarais	99,800	100,242,000 <sup>2</sup>			4.582
陸鍾漢	Hansen Loh Chung Hon	1,050,000	500,000 <sup>1</sup>	500,000 <sup>1</sup>		0.071
劉基輔	Liu Jifu	40,000				0.002
阮紀堂	Norman Yuen Kee Tong	33,000				0.002
李松興	Peter Lee Chung Hing	500,000				0.023
莫偉龍	Vernon Francis Moore				3,200,000	0.146
范鴻齡	Henry Fan Hung Ling		44,600,000			2.036
榮智健	Larry Yung Chi Kin		400,381,000			18.281
中信泰富有限公司	CITIC Pacific Limited					
			wite-cete			%
		interests	interests	interests	similar interests	issued share capital
		四八催血 Personal	Corporate	不厌惟血 Family	Trusts and	Percentage to the
		個人權益	法團權益	家族權益	信託及 類似權益	佔已發行股本 百分率

#### 附註

- 由於所列500,000股股份乃透過一間由有關董事及其 家族擁有之公司持有,故有關董事持有之法團權益與 其家族權益重疊。
- 2. 在所持有之100,242,000股股份中,12,000股乃透過一間由有關董事控制之法團持有,而100,230,000股乃透過一間由有關董事出任總裁兼聯席行政首長之法團間接持有。

#### Notes

- The corporate interests and the family interests of the relevant Director duplicate each other as the 500,000 shares are held through a company in which the relevant Director and his family are interested.
- 2. Out of 100,242,000 shares, 12,000 shares are held by a corporation controlled by the relevant Director and 100,230,000 shares are held indirectly by a corporation of which the relevant Director is the President and Co-Chief Executive Officer.

### 2.本公司之購股權

### 2. Share Options in the Company

董事	Directors	尚未行使之購股權數目 Number of Outstanding Share Options	佔已發行股本百分率 Percentage to the issued share capital %
榮智健	Larry Yung Chi Kin	2,000,000	0.091
莫偉龍	Vernon Francis Moore	1,000,000	0.046
李松興	Peter Lee Chung Hing	1,000,000	0.046
阮紀堂	Norman Yuen Kee Tong	500,000	0.023
姚進榮	Yao Jinrong	300,000	0.014
常振明	Chang Zhenming	500,000	0.023
李士林	Li Shilin	300,000	0.014
榮明杰	Carl Yung Ming Jie	300,000	0.014
劉基輔	Liu Jifu	300,000	0.014

除上文所披露者外,在二零零四年六月三十日,本公司各董事概無在本公司或其相聯法團之股份、相關股份或債券中擁有、被認為擁有、或視作擁有根據證券及期貨條例第XV部所界定之任何權益或淡倉,又或擁有、被認為擁有或視作擁有必須記錄在本公司根據證券及期貨條例第352條須予保存之登記名冊內之任何權益,又或擁有、被認為擁有或視作擁有根據上市規則所載上市公司董事進行證券交易的標準守則而必須通知本公司及聯交所之任何權益。

除上文所披露者外,於期內任何時間,本公司或其任何附屬公司概無參予任何安排,以 使本公司之董事藉取得本公司或任何其他機 構之股份或債券而獲益。 Save as disclosed above, as at 30 June 2004, none of the Directors of the Company had nor were they taken to or deemed to have, under Part XV of the SFO, any interests or short positions in the shares, underlying shares or debentures of the Company or its associated corporations or any interests which are required to be entered into the register kept by the Company pursuant to section 352 of the SFO or any interests which are required to be notified to the Company and the Stock Exchange pursuant to the Model Code for Securities Transactions by Directors of Listed Companies in the Listing Rules.

Save as disclosed above, at no time during the period was the Company or any of its subsidiary companies a party or parties to any arrangement to enable the Directors of the Company to acquire benefits by means of the acquisition of shares in or debentures of the Company or any other body corporate.

### 主要股東

在二零零四年六月三十日,根據證券及期貨條例第336條須予保存之股份及淡倉登記名冊內記錄,主要股東(本公司董事或其各自相聯人士除外)在本公司股份之權益如下:

### **Substantial Shareholders**

As at 30 June 2004, the interests of the substantial shareholders, other than the Directors of the Company or their respective associate(s), in the shares of the Company as recorded in the register of interests in shares and short positions required to be kept under section 336 of the SFO were as follows:

名稱	Name	本公司之股份數目 Number of Shares of the Company	佔已發行股本百分率 Percentage to the issued share capital %
中國中信集團公司	CITIC Group	632,066,285	28.860
中信(香港集團)有限公司(「中信香港」)	CITIC Hong Kong (Holdings) Limited ('CITIC HK')	632,066,285	28.860
Heedon Corporation	Heedon Corporation	498,424,285	22.758
Honpville Corporation	Honpville Corporation	310,988,221	14.200

中信香港透過下列全資附屬公司,間接成為 本公司之主要股東: CITIC HK is a substantial shareholder of the Company indirectly through the following wholly owned subsidiary companies:

		每股面值港幣	佔已發行股本
		0.40元之股份數目	百分率
		Number of Shares of	Percentage to the
中信香港之附屬公司名稱	Name of Subsidiary Companies of CITIC HK	HK\$0.40 each	issued share capital
			%
Affluence Limited	Affluence Limited	43,266,000	1.976
Winton Corp.	Winton Corp.	30,718,000	1.403
Westminster Investment Inc.	Westminster Investment Inc.	101,960,000	4.655
Jetway Corp.	Jetway Corp.	22,500,000	1.027
Cordia Corporation	Cordia Corporation	32,258,064	1.473
Honpville Corporation	Honpville Corporation	310,988,221	14.200
Hainsworth Limited	Hainsworth Limited	80,376,000	3.670
Southpoint Enterprises Inc.	Southpoint Enterprises Inc.	10,000,000	0.457

Affluence Limited、Winton Corp.、Westminster Investment Inc.、Jetway Corp.、Cordia Corporation、Honpville Corporation、 Hainsworth Limited及 Southpoint Enterprises Inc.分別實益持有本公司之股份。因此,Honpville Corporation亦為本公司之主要股東。

中國中信集團公司為中信香港之直接控股公 司。中信香港為 Heedon Corporation、 Hainsworth Limited、Affluence Limited及 Barnsley Investments Limited之直接控股公 司。Heedon Corporation 為Winton Corp.、 Westminster Investment Inc. \, Jetway Corp.、Kotron Company Ltd.及Honpville Corporation之直接控股公司; Kotron Company Ltd.為 Cordia Corporation之 直 接控股公司。Barnsley Investments Limited 為 Southpoint Enterprises Inc.之直接控股 公司。因此,中國中信集團公司在本公司之 權益,與中信香港在本公司之權益重疊。 中信香港在本公司之權益,與上述全部由其 直接及間接擁有之附屬公司在本公司之權益 重疊。 Heedon Corporation在本公司之 權益,與上述全部由其直接及間接擁有之附 屬公司在本公司之權益重疊。Barnsley Investments Limited在本公司之權益,與上 述由其直接擁有之附屬公司在本公司之權益 重疊。Kotron Company Ltd.在本公司之權 益,與上述由其直接擁有之附屬公司在本公 司之權益重疊。

### 股本

本公司並無於期內贖回其任何股份。本公司 或其任何附屬公司亦無於期內購回或出售本 公司任何股份。 Each of Affluence Limited, Winton Corp., Westminster Investment Inc., Jetway Corp., Cordia Corporation, Honpville Corporation, Hainsworth Limited and Southpoint Enterprises Inc. holds the shares of the Company beneficially. Accordingly, Honpville Corporation is a substantial shareholder of the Company.

CITIC Group is the direct holding company of CITIC HK. CITIC HK is the direct holding company of Heedon Corporation, Hainsworth Limited, Affluence Limited and Barnsley Investments Limited. Heedon Corporation is the direct holding company of Winton Corp., Westminster Investment Inc., Jetway Corp., Kotron Company Ltd. and Honpville Corporation and Kotron Company Ltd. is the direct holding company of Cordia Corporation. Barnsley Investments Limited is the direct holding company of Southpoint Enterprises Inc. Accordingly, the interests of CITIC Group in the Company duplicate the interests of CITIC HK in the Company. The interests of CITIC HK in the Company duplicate the interests in the Company of all its direct and indirect subsidiary companies as described above. The interests of Heedon Corporation in the Company duplicate the interests in the Company of all its direct and indirect subsidiary companies as described above. The interests of Barnsley Investments Limited in the Company duplicate the interests in the Company of its direct subsidiary company as described above and the interests of Kotron Company Ltd. in the Company duplicate the interests in the Company of its direct subsidiary company as described above.

### **Share Capital**

The Company has not redeemed any of its shares during the period. Neither the Company nor any of its subsidiary companies has purchased or sold any of the Company's shares during the period.

# 根據上市規則第13.22條之持續披露規定

本公司已獲聯交所豁免毋須根據上市規則 第13.22條披露聯屬公司(定義見上市規則) 之備考合併資產負債表。取而代之,本公司 根據第13.22條披露以下由聯屬公司所呈報之 最近財政期間終結時之資料。有關資料摘錄 自聯屬公司有關管理賬目。

# Continuing Disclosure Requirements under Rule 13.22 of the Listing Rules

The Company has obtained a waiver from the Stock Exchange under Rule 13.22 of the Listing Rules from disclosing a proforma combined balance sheet of affiliated companies as defined therein. Instead, in accordance with Rule 13.22, the Company discloses the following information, as an alternative, in relation to the affiliated companies as at the end of the most recent financial period reported on by the affiliated companies. This information has been extracted from the relevant management accounts of the affiliated companies.

一零零四年

以港幣百萬元計算	in HK\$ million	六月三十日 30 June 2004
根據聯屬公司呈報在期間終結時之 債務總額	Total indebtedness reported by affiliated companies as at the period end	28,117
已向聯屬公司提供之財務資助 (本集團及此數額已包括在上述數字內)	Financial assistance given to the affiliated companies that the Group and such amount has already been included in the above	7,873

於二零零四年六月三十日,本集團除了因為 支持本公司按其控股比例為吉林發電廠之銀 行融資所提供之個別擔保港幣六億七千四百 萬元(已動用港幣六億五千七百萬元)而出現 或然負債外,並未因為就授予獲本集團提供 財務資助之聯屬公司之貸款提供擔保而出現 任何或然負債。

於二零零四年六月三十日,本集團對其已提供財務資助之聯屬公司概無任何注資承擔。

As at 30 June 2004, the Group has no contingent liability in respect of guarantee given for facilities granted to the affiliated companies that the Group has given financial assistance except for a several guarantee of HK\$674 million to support the Company's share of the loan facilities at Jilin Power Station of which HK\$657 million was utilised.

As at 30 June 2004, the Group has no outstanding capital injection commitment to the affiliated companies that the Group has given financial assistance.

### 詞彙定義 Definition of Terms

詞語		Terms	
資金運用	股東資金加上負債總額	Capital employed	Shareholders' funds + total debt
所有業務之 現金貢獻	中信泰富有限公司來自附屬公司、共同控制實體、聯營公司 及其他投資之現金流入	Cash contributed from all business	Cash inflow to CITIC Pacific Ltd. from its subsidiary companies, jointly controlled entities, associated companies and other investments
負債總額	短期及長期貸款、票據及債券	Total debt	Short term and long term loans, notes and bonds
負債淨額	負債總額減現金及銀行存款	Net debt	Total debt less cash and bank deposits
資本總額	股東資金+負債淨額	Total capital	Shareholders' funds + net debt
EBITDA	不包括利息支出、税項、折舊 及攤銷之溢利淨額	EBITDA	Net profit less interest expense, taxation, depreciation and amortisation
溢利貢獻	業務之税後溢利,並無分攤集 團在利息、營運以及商譽方面 之開支	Contribution	A business's after tax profit that contributes to unallocated central interest, overhead and goodwill
比率		Ratios	
每股盈利	世界應佔溢利 年內已發行股份之 加權平均股數(按日)	Earnings per share	= Profit attributable to shareholders  Weighted average number of shares (by days) in issue for the year
每股股東資金	:= 股東資金 年底已發行並繳足 股份總數	Shareholders' funds per share	= Shareholders' funds  Total issued and fully paid shares at end of the year
槓桿比率	= 負債淨額 資本總額	Leverage	= Net debt Total capital
每股現金流量	在 = 來自所有業務之現金貢獻 年底已發行並繳足 股份總數	Cashflow per share	= Cash contributed from all business  Total issued and fully paid shares at end of the year
利息倍數	不包括利息支出、税項、 折舊及攤銷之溢利淨額 利息支出	Interest cover	= EBITDA Interest expense

目錄 Contents

主席業務回顧
 Business Review
 財政回顧
 Financial Review

27人力資源Human Resources28公司管治Corporate Governance

29 公司資料 Corporate Information

財務報表 Financial Statements

30 綜合損益賬 Consolidated Profit and Loss Account

31 綜合資產負債表 Consolidated Balance Sheet

32 綜合現金流量表 Consolidated Cash Flow Statement

34 綜合權益變動表 Consolidated Statement of Changes in Equity

35 賬目附註 Notes to the Accounts

42 核數師的獨立審閱報告 Auditors' Independent Review Report

法定披露 Statutory Disclosure

44 股息及暫停辦理過戶登記手續 Dividend and Closure of Register

44 購股權計劃 Share Option Plan

46 董事之證券權益 Directors' Interests in Securities

48 主要股東 Substantial Shareholders

49 股本 Share Capital

50 根據上市規則第13.22條 Continuing Disclosure Requirements under

之持續披露規定 Rule 13.22 of the Listing Rules

51 詞彙定義 Definition of Terms

股東可隨時選擇收取中期報告印刷本,或依賴在本公司網站所登載之中期報告。股東如欲更改有關選擇,可致函通知本公司之股 份過戶登記處登捷時有限公司,地址為香港灣仔告士打道五十六號東亞銀行港灣中心地下。
如股東已選擇依賴在本公司網站所登載之中期報告,但難以登入網站瀏覽,可向本公司索取中期報告印刷本,本公司將在接獲有關要求後即時免費寄發。有關要求請逕寄本公司之股份過戶登記處。
Shareholders may at any time choose to receive the Interim Report in printed form or to rely on its version posted on the Company's website. Shareholders may change their choice by writing to the Company's Share Registrars, Tengis Limited at Ground Floor, Bank of East Asia Harbour View Centre, 56 Gloucester Road, Wanchai, Hong Kong.
If Shareholders have already chosen to rely on the version of the Interim Report posted on the Company's website and have difficulty in having access to it, they will, promptly upon request, be sent the Interim Report in printed form free of charge. Please send the request to the Company's Share Registrars.

中信泰富有限公司 香港中環添美道一號中信大廈三十二樓

電話:2820 2111 傳真:2877 2771

www.citicpacific.com

CITIC Pacific Ltd 32/F CITIC Tower, 1 Tim Mei Avenue, Central, Hong Kong

Tel: 2820 2111 Fax: 2877 2771

www.citicpacific.com